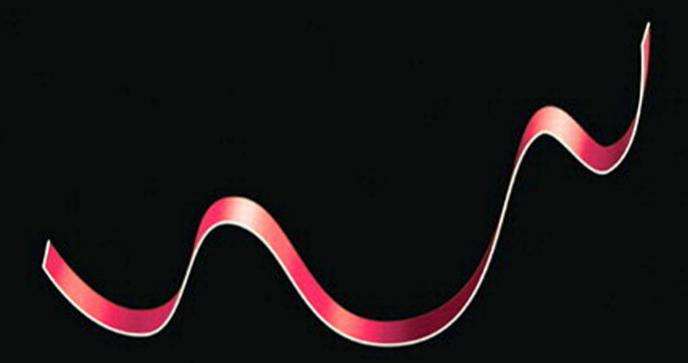
SULLIVAN



College Algebra

Tenth Edition

To the Student

As you begin, you may feel anxious about the number of theorems, definitions, procedures, and equations. You may wonder if you can learn it all in time. Don't worry—your concerns are normal. This textbook was written with you in mind. If you attend class, work hard, and read and study this text, you will build the knowledge and skills you need to be successful. Here's how you can use the text to your benefit.

Read Carefully

When you get busy, it's easy to skip reading and go right to the problems. Don't ... the text has a large number of examples and clear explanations to help you break down the mathematics into easy-to-understand steps. Reading will provide you with a clearer understanding, beyond simple memorization. Read before class (not after) so you can ask questions about anything you didn't understand. You'll be amazed at how much more you'll get out of class if you do this.

Use the Features

I use many different methods in the classroom to communicate. Those methods, when incorporated into the text, are called "features." The features serve many purposes, from providing timely review of material you learned before (just when you need it) to providing organized review sessions to help you prepare for quizzes and tests. Take advantage of the features and you will master the material.

To make this easier, we've provided a brief guide to getting the most from this text. Refer to "Prepare for Class," "Practice," and "Review" on the following three pages. Spend fifteen minutes reviewing the guide and familiarizing yourself with the features by flipping to the page numbers provided. Then, as you read, use them. This is the best way to make the most of your text.

Please do not hesitate to contact me, through Pearson Education, with any questions, comments, or suggestions for improving this text. I look forward to hearing from you, and good luck with all of your studies.

Best Wishes! Michael Sullivan

Prepare for Class "Read the Book"

Feature	Description	Benefit	Page
Every Chapter Oper	ner begins with		
Chapter-Opening Topic & Project	Each chapter begins with a discussion of a topic of current interest and ends with a related project.	The Project lets you apply what you learned to solve a problem related to the topic.	402
Internet-Based Projects	The projects allow for the integration of spreadsheet technology that you will need to be a productive member of the workforce.	The projects give you an opportunity to collaborate and use mathematics to deal with issues of current interest.	503
Every Section begin	ns with		
Learning Objectives	Each section begins with a list of objectives. Objectives also appear in the text where the objective is covered.	These focus your studying by emphasizing what's most important and where to find it.	423
Sections contain			
PREPARING FOR THIS SECTION	Most sections begin with a list of key concepts to review with page numbers.	Ever forget what you've learned? This feature highlights previously learned materia to be used in this section. Review it, and you'll always be prepared to move forward	
Now Work the 'Are You Prepared?' Problems	Problems that assess whether you have the prerequisite knowledge for the upcoming section.	Not sure you need the Preparing for This Section review? Work the 'Are You Prepared?' problems. If you get one wrong, you'll know exactly what you need to review and where to review it!	423, 434
Now Work PROBLEMS	These follow most examples and direct you to a related exercise.	We learn best by doing. You'll solidify your understanding of examples if you try a similar problem right away, to be sure you understand what you've just read.	430, 435
WARNING	Warnings are provided in the text.	These point out common mistakes and help you to avoid them.	456
Exploration and Seeing the Concept	These graphing utility activities foreshadow a concept or solidify a concept just presented.	You will obtain a deeper and more intuitive understanding of theorems and definitions.	418, 443
In Words	These provide alternative descriptions of select definitions and theorems.	Does math ever look foreign to you? This feature translates math into plain English.	440
	These appear next to information essential for the study of calculus.	Pay attention-if you spend extra time now, you'll do better later!	205, 407, 431
SHOWCASE EXAMPLES	These examples provide "how-to" instruction by offering a guided, step-by-step approach to solving a problem.	With each step presented on the left and the mathematics displayed on the right, you can immediately see how each step is employed.	334
Model It! Examples and Problems	These examples and problems require you to build a mathematical model from either a verbal description or data. The homework Model It! problems are marked by purple headings.	It is rare for a problem to come in the form "Solve the following equation." Rather, the equation must be developed based on an explanation of the problem. These problems require you to develop models that will allow you to describe the problem mathematically and suggest a solution to the problem.	447, 475

Practice "Work the Problems"

Feature	Description	Benefit	Page
'Are You Prepared?' Problems	These assess your retention of the prerequisite material you'll need. Answers are given at the end of the section exercises. This feature is related to the Preparing for This Section feature.	Do you always remember what you've learned? Working these problems is the best way to find out. If you get one wrong, you'll know exactly what you need to review and where to review it!	434, 440
Concepts and Vocabulary	These short-answer questions, mainly Fill-in-the-Blank, Multiple-Choice and True/False items, assess your understanding of key definitions and concepts in the current section.	It is difficult to learn math without knowing the language of mathematics. These problems test your understanding of the formulas and vocabulary.	434
Skill Building	Correlated with section examples, these problems provide straightforward practice.	It's important to dig in and develop your skills. These problems provide you with ample opportunity to do so.	434–436
Mixed Practice	These problems offer comprehensive assessment of the skills learned in the section by asking problems that relate to more than one concept or objective. These problems may also require you to utilize skills learned in previous sections.	Learning mathematics is a building process. Many concepts are interrelated. These problems help you see how mathematics builds on itself and also see how the concepts tie together.	436–437
Applications and Extensions	These problems allow you to apply your skills to real-world problems. They also allow you to extend concepts learned in the section.	You will see that the material learned within the section has many uses in everyday life.	437–439
Explaining Concepts: Discussion and Writing	"Discussion and Writing" problems are colored red. They support class discussion, verbalization of mathematical ideas, and writing and research projects.	To verbalize an idea, or to describe it clearly in writing, shows real understanding. These problems nurture that understanding. Many are challenging, but you'll get out what you put in.	
NEW! Retain Your Knowledge	These problems allow you to practice content learned earlier in the course.	Remembering how to solve all the different kinds of problems that you encounter throughout the course is difficult. This practice helps you remember.	439
Now Work Problems	Many examples refer you to a related homework problem. These related problems are marked by a pencil and orange numbers.	If you get stuck while working problems, look for the closest Now Work problem, and refer to the related example to see if it helps.	432, 435, 436
Review Exercises	Every chapter concludes with a comprehensive list of exercises to pratice. Use the list of objectives to determine the objective and examples that correspond to the problems.	Work these problems to ensure that you understand all the skills and concepts of the chapter. Think of it as a comprehensive review of the chapter.	499–501

Review "Study for Quizzes and Tests"

Feature	Description	Benefit	Page
The Chapter Revie	ew at the end of each chapter contains		
Things to Know	A detailed list of important theorems, formulas, and definitions from the chapter.	Review these and you'll know the most important material in the chapter!	497–498
You Should Be Able to	Contains a complete list of objectives by section, examples that illustrate the objective, and practice exercises that test your understanding of the objective.	Do the recommended exercises and you'll have mastered the key material. If you get something wrong, go back and work through the example listed and try again.	498–499
Review Exercises	These provide comprehensive review and practice of key skills, matched to the Learning Objectives for each section.	Practice makes perfect. These problems combine exercises from all sections, giving you a comprehensive review in one place.	499–501
Chapter Test	About 15–20 problems that can be taken as a Chapter Test. Be sure to take the Chapter Test under test conditions—no notes!	Be prepared. Take the sample practice test under test conditions. This will get you ready for your instructor's test. If you get a problem wrong, you can watch the Chapter Test Prep Video.	502
Cumulative Review	These problem sets appear at the end of each chapter, beginning with Chapter 2. They combine problems from previous chapters, providing an ongoing cumulative review. When you use them in conjunction with the Retain Your Knowledge problems, you will be ready for the final exam.	These problem sets are really important. Completing them will ensure that you are not forgetting anything as you go. This will go a long way toward keeping you primed for the final exam.	502–503
Chapter Projects	The Chapter Projects apply to what you've learned in the chapter. Additional projects are available on the Instructor's Resource Center (IRC).	The Chapter Projects give you an opportunity to apply what you've learned in the chapter to the opening topic. If your instructor allows, these make excellent opportunities to work in a group, which is often the best way of learning math.	503–504
Internet-Based Projects	In selected chapters, a Web-based project is given.	These projects give you an opportunity to collaborate and use mathematics to deal with issues of current interest by using the Internet to research and collect data.	503

Achieve Your Potential

The author, Michael Sullivan, has developed specific content in MyMathLab® to ensure you have many resources to help you achieve success in mathematics - and beyond! The MyMathLab features described here will help you:

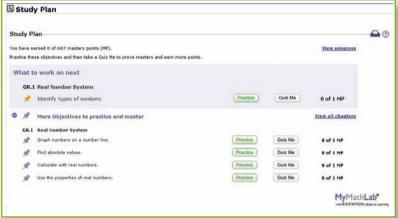
- Review math skills and concepts you may have forgotten
- Retain new concepts as you move through your math course
- **Develop** skills that will help with your transition to college

Study Plan **△**② Study Plan You have earned 8 of 687 mastery points (MP). View progress Practice these objectives and then take a Quiz Me to prove mastery and earn more What to work on next **GR.1** Real Number System Practice Quiz Me Identify types of numbers O More Objectives to practice and master View all chapter oraph numbers on a number line. Quiz Me 0 of 1 MD Find absolute values. Quiz Me 0 of 1 MP Calculate with real numbers Quiz Me 0 of 1 MP

Adaptive Study Plan

The Study Plan will help you study more efficiently and effectively.

Your performance and activity are assessed continually in real time, providing a personalized experience based on your individual needs.



□ S College Transition & Pre-Test Take the Pre-Test: College Transition Ouizzes & Tests Study Plan A Post-Test Analyze and Build the Skill Further: Serious Level of Stress and Interv Financial Literacy Activity 1B Jama has asked you where to go for help at school or in your local community. In the entry field, list the location and contact information for medical, counselling, academic advising, financial aid, and tutoring help. Print and save a copy of your work for use in the Apply activity.

Skills for Success

The Skills for Success Modules support your continued success in college. These modules provide tutorials and guidance on a variety of topics, including transitioning to college, online learning, time management, and more.

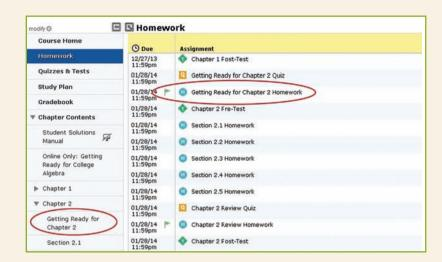
Additional content is provided to help with the development of professional skills such as resume writing and interview preparation.

Getting Ready

Are you frustrated when you know you learned a math concept in the past, but you can't quite remember the skill when it's time to use it?

Don't worry!

The author has included Getting Ready material so you can brush up on forgotten material efficiently by taking a



quick skill review quiz to pinpoint the areas where you need help.

Then, a personalized homework assignment provides additional practice on those forgotten concepts, right when you need it.



Retain Your Knowledge

As you work through your math course, these MyMathLab® exercises support ongoing review to help you maintain essential skills.

The ability to recall important math concepts as you continually acquire new mathematical skills will help you be successful in this math course and in your future math courses.

College Algebra

Tenth Edition

Michael Sullivan

Chicago State University

PEARSON

Editor in Chief: Anne Kelly Acquisitions Editor: Dawn Murrin Assistant Editor: Joseph Colella

Program Team Lead: Marianne Stepanian Program Manager: Chere Bemelmans Project Team Lead: Peter Silvia Project Manager: Peggy McMahon

Associate Media Producer: Marielle Guiney

Senior Project Manager, MvMathLab: Kristina Evans OA Manager, Assessment Content: Marty Wright Senior Marketing Manager: Michelle Cook

Marketing Manager: Peggy Sue Lucas

Marketing Assistant: Justine Goulart

Senior Author Support/Technology Specialist: Joe Vetere

Procurement Manager: Vincent Scelta Procurement Specialist: Carol Melville

Text Design: Tamara Newnam Production Coordination,

Composition, Illustrations: Cenveo® Publisher Services

Associate Director of Design,

USHE EMSS/HSC/EDU: Andrea Nix

Project Manager, Rights and Permissions: Diahanne Lucas Dowridge

Art Director: Heather Scott

Cover Design and Cover Illustration: Tamara Newnam

Acknowledgments of third-party content appear on page C1, which constitutes an extension of this copyright page.

Unless otherwise indicated herein, any third-party trademarks that may appear in this work are the property of their respective owners, and any references to third-party trademarks, logos or other trade dress are for demonstrative or descriptive purposes only. Such references are not intended to imply any sponsorship, endorsement, authorization, or promotion of Pearson's products by the owners of such marks, or any relationship between the owner and Pearson Education, Inc. or its affiliates, authors, licensees or distributors.

MICROSOFT® AND WINDOWS® ARE REGISTERED TRADEMARKS OF THE MICROSOFT CORPORATION IN THE U.S.A. AND OTHER COUNTRIES, SCREEN SHOTS AND ICONS REPRINTED WITH PERMISSION FROM THE MICROSOFT CORPORATION. THIS BOOK IS NOT SPONSORED OR ENDORSED BY OR AFFILIATED WITH THE MICROSOFT CORPORATION

MICROSOFT AND /OR ITS RESPECTIVE SUPPLIERS MAKE NO REPRESENTATIONS ABOUT THE SUITABILITY OF THE INFORMATION CONTAINED IN THE DOCUMENTS AND RELATED GRAPHICS PUBLISHED AS PART OF THE SERVICES FOR ANY PURPOSE. ALL SUCH DOCUMENTS AND RELATED GRAPHICS ARE PROVIDED "AS IS" WITHOUT WARRANTY OF ANY KIND, MICROSOFT AND /OR ITS RESPECTIVE SUPPLIERS HEREBY DISCLAIM ALL WARRANTIES AND CONDITIONS WITH REGARD TO THIS INFORMATION, INCLUDING ALL WARRANTIES AND CONDITIONS OF MERCHANTABILITY, WHETHER EXPRESS, IMPLIED OR STATUTORY, FITNESS FOR A PARTICULAR PURPOSE, TITLE AND NON-INFRINGEMENT. IN NO EVENT SHALL MICROSOFT AND /OR ITS RESPECTIVE SUPPLIERS BE LIABLE FOR ANY SPECIAL, INDIRECT OR CONSEQUENTIAL DAMAGES OR ANY DAMAGES WHATSOEVER RESULTING FROM LOSS OF USE, DATA OR PROFITS, WHETHER IN AN ACTION OF CONTRACT, NEGLIGENCE OR OTHER TORTIOUS ACTION, ARISING OUT OF OR IN CONNECTION WITH THE USE OR PERFORMANCE OF INFORMATION AVAILABLE FROM THE SERVICES, THE DOCUMENTS AND RELATED GRAPHICS CONTAINED HEREIN COULD INCLUDE TECHNICAL INACCURACIES OR TYPOGRAPHICAL ERRORS, CHANGES ARE PERIODICALLY ADDED TO THE INFORMATION HEREIN. MICROSOFT AND/OR ITS RESPECTIVE SUPPLIERS MAY MAKE IMPROVEMENTS AND /OR CHANGES IN THE PRODUCT (S) AND /OR THE PROGRAM (S) DESCRIBED HEREIN AT ANY TIME. PARTIAL SCREEN SHOTS MAY BE VIEWED IN FULL WITHIN THE SOFTWARE VERSION SPECIFIED.

The student edition of this text has been cataloged as follows: **Library of Congress Cataloging-in-Publication Data**

Sullivan, Michael, 1942-

College algebra / Michael Sullivan, Chicago State University. -- Tenth edition.

pages cm.

ISBN 978-0-321-97947-6

1. Algebra--Textbooks. 2. Algebra--Study and teaching (Higher) I. Title. QA154.3.S763 2016

512.9--dc23

2014021757

Copyright © 2016 by Pearson Education, Inc. or its affiliates. All Rights Reserved. Printed in the United States of America. This publication is protected by copyright, and permission should be obtained from the publisher prior to any prohibited reproduction, storage in a retrieval system, or transmission in any form or by any means, electronic, mechanical, photocopying, recording, or otherwise. For information regarding permissions, request forms, and the appropriate contacts within the Pearson Education Global Rights & Permissions department, please visit www.pearsoned.com/permissions/.

PEARSON, ALWAYS LEARNING, and MYMATHLAB are exclusive trademarks in the U.S. and/or other countries owned by Pearson Education, Inc. or its affiliates.

1 2 3 4 5 6 7 8 9 10-CRK-17 16 15 14



ISBN-10: 0-321-97947-8 ISBN-13: 978-0-321-97947-6

Contents

Thre	Three Distinct Series					
The	Contemporary Series	xvii				
Pref	ace to the Instructor	xviii				
Reso	ources for Success	xxii				
App	lications Index	xxv				
Review		1				
R.1	Real Numbers Work with Sets • Classify Numbers • Evaluate Numerical Expressions • Work with Properties of Real Numbers	2				
R.2	Algebra Essentials Graph Inequalities •Find Distance on the Real Number Line • Evaluate Algebraic Expressions • Determine the Domain of a Variable • Use the Laws of Exponents • Evaluate Square Roots • Use a Calculator to Evaluate Exponents • Use Scientific Notation	17				
R.3	Geometry Essentials Use the Pythagorean Theorem and Its Converse • Know Geometry Formulas • Understand Congruent Triangles and Similar Triangles	30				
R.4	Polynomials Recognize Monomials • Recognize Polynomials • Add and Subtract Polynomials • Multiply Polynomials • Know Formulas for Special Products • Divide Polynomials Using Long Division • Work with Polynomials in Two Variables	39				
R.5	Factoring Polynomials Factor the Difference of Two Squares and the Sum and Difference of Two Cubes • Factor Perfect Squares • Factor a Second-Degree Polynomial: $x^2 + Bx + C$ • Factor by Grouping • Factor a Second-Degree Polynomial: $Ax^2 + Bx + C$, $A \ne 1$ • Complete the Square	49				
R.6	Synthetic Division Divide Polynomials Using Synthetic Division	58				
R.7	Rational Expressions Reduce a Rational Expression to Lowest Terms • Multiply and Divide Rational Expressions • Add and Subtract Rational Expressions • Use the Least Common Multiple Method • Simplify Complex Rational Expressions	62				
R.8	 nth Roots; Rational Exponents Work with nth Roots • Simplify Radicals • Rationalize Denominators • Simplify Expressions with Rational Exponents 	73				
Equ	uations and Inequalities	81				
1.1	Linear Equations Solve a Linear Equation • Solve Equations That Lead to Linear Equations • Solve Problems That Can Be Modeled by Linear Equations	82				
1.2	Quadratic Equations Solve a Quadratic Equation by Factoring • Solve a Quadratic Equation by Completing the Square • Solve a Quadratic Equation Using the Quadratic Formula • Solve Problems That Can Be Modeled by Quadratic Equations	92				

	1.3	Complex Numbers; Quadratic Equations in the Complex Number System Add, Subtract, Multiply, and Divide Complex Numbers • Solve Quadratic Equations in the Complex Number System	104
	1.4	Radical Equations; Equations Quadratic in Form; Factorable Equations Solve Radical Equations • Solve Equations Quadratic in Form • Solve Equations by Factoring	113
	1.5	Solving Inequalities Use Interval Notation • Use Properties of Inequalities • Solve Inequalities • Solve Combined Inequalities	119
	1.6	Equations and Inequalities Involving Absolute Value Solve Equations Involving Absolute Value • Solve Inequalities Involving Absolute Value	130
	1.7	Problem Solving: Interest, Mixture, Uniform Motion, Constant Rate Job Applications Translate Verbal Descriptions into Mathematical Expressions • Solve Interest Problems • Solve Mixture Problems • Solve Uniform Motion Problems • Solve Constant Rate Job Problems	134
		Chapter Review	143
		<u>Chapter Test</u>	147
		Chapter Projects	147
2	Gra	phs '	149
	2.1	The Distance and Midpoint Formulas Use the Distance Formula • Use the Midpoint Formula	150
	2.1		150 157
		Use the Distance Formula • Use the Midpoint Formula Graphs of Equations in Two Variables; Intercepts; Symmetry Graph Equations by Plotting Points • Find Intercepts from a Graph • Find Intercepts from an Equation • Test an Equation for Symmetry with Respect	
	2.2	Graphs of Equations in Two Variables; Intercepts; Symmetry Graph Equations by Plotting Points • Find Intercepts from a Graph • Find Intercepts from an Equation • Test an Equation for Symmetry with Respect to the x-Axis, the y-Axis, and the Origin • Know How to Graph Key Equations Lines Calculate and Interpret the Slope of a Line • Graph Lines Given a Point and the Slope • Find the Equation of a Vertical Line • Use the Point-Slope Form of a Line; Identify Horizontal Lines • Find the Equation of a Line Given Two Points • Write the Equation of a Line in Slope-Intercept Form • Identify the Slope and y-Intercept of a Line from Its Equation • Graph Lines Written in General Form Using Intercepts • Find Equations of Parallel Lines	157
	2.2	Graphs of Equations in Two Variables; Intercepts; Symmetry Graph Equations by Plotting Points • Find Intercepts from a Graph • Find Intercepts from an Equation • Test an Equation for Symmetry with Respect to the x-Axis, the y-Axis, and the Origin • Know How to Graph Key Equations Lines Calculate and Interpret the Slope of a Line • Graph Lines Given a Point and the Slope • Find the Equation of a Vertical Line • Use the Point-Slope Form of a Line; Identify Horizontal Lines • Find the Equation of a Line Given Two Points • Write the Equation of a Line in Slope-Intercept Form • Identify the Slope and y-Intercept of a Line from Its Equation • Graph Lines Written in General Form Using Intercepts • Find Equations of Parallel Lines • Find Equations of Perpendicular Lines Circles Write the Standard Form of the Equation of a Circle • Graph a Circle•	157
	2.2	Graphs of Equations in Two Variables; Intercepts; Symmetry Graph Equations by Plotting Points • Find Intercepts from a Graph • Find Intercepts from an Equation • Test an Equation for Symmetry with Respect to the x-Axis, the y-Axis, and the Origin • Know How to Graph Key Equations Lines Calculate and Interpret the Slope of a Line • Graph Lines Given a Point and the Slope • Find the Equation of a Vertical Line • Use the Point-Slope Form of a Line; Identify Horizontal Lines • Find the Equation of a Line Given Two Points • Write the Equation of a Line in Slope-Intercept Form • Identify the Slope and y-Intercept of a Line from Its Equation • Graph Lines Written in General Form Using Intercepts • Find Equations of Parallel Lines • Find Equations of Perpendicular Lines Circles Write the Standard Form of the Equation of a Circle • Graph a Circle• Work with the General Form of the Equation • Construct a Model Using Inverse Variation • Construct a Model Using Joint Variation or Combined	157
	2.2	Graphs of Equations in Two Variables; Intercepts; Symmetry Graph Equations by Plotting Points • Find Intercepts from a Graph • Find Intercepts from an Equation • Test an Equation for Symmetry with Respect to the x-Axis, the y-Axis, and the Origin • Know How to Graph Key Equations Lines Calculate and Interpret the Slope of a Line • Graph Lines Given a Point and the Slope • Find the Equation of a Vertical Line • Use the Point-Slope Form of a Line; Identify Horizontal Lines • Find the Equation of a Line Given Two Points • Write the Equation of a Line in Slope-Intercept Form • Identify the Slope and y-Intercept of a Line from Its Equation • Graph Lines Written in General Form Using Intercepts • Find Equations of Parallel Lines • Find Equations of Perpendicular Lines Circles Write the Standard Form of the Equation of a Circle • Graph a Circle• Work with the General Form of the Equation • Construct a Model Using Inverse Variation Construct a Model Using Direct Variation • Construct a Model Using Inverse Variation • Construct a Model Using Joint Variation or Combined Variation	157 167 182
	2.2	Graphs of Equations in Two Variables; Intercepts; Symmetry Graph Equations by Plotting Points • Find Intercepts from a Graph • Find Intercepts from an Equation • Test an Equation for Symmetry with Respect to the x-Axis, the y-Axis, and the Origin • Know How to Graph Key Equations Lines Calculate and Interpret the Slope of a Line • Graph Lines Given a Point and the Slope • Find the Equation of a Vertical Line • Use the Point-Slope Form of a Line; Identify Horizontal Lines • Find the Equation of a Line Given Two Points • Write the Equation of a Line in Slope-Intercept Form • Identify the Slope and y-Intercept of a Line from Its Equation • Graph Lines Written in General Form Using Intercepts • Find Equations of Parallel Lines • Find Equations of Perpendicular Lines Circles Write the Standard Form of the Equation of a Circle • Graph a Circle• Work with the General Form of the Equation of a Circle Variation Construct a Model Using Direct Variation • Construct a Model Using Inverse Variation • Construct a Model Using Joint Variation or Combined Variation Chapter Review	157 167 182 188

Fur	nctions and Their Graphs	1
3.1	Functions Determine Whether a Relation Represents a Function • Find the Value of a Function • Find the Difference Quotient of a Function • Find the Domain of a Function Defined by an Equation • Form the Sum, Difference, Product, and Quotient of Two Functions	1
3.2	The Graph of a Function Identify the Graph of a Function • Obtain Information from or about the Graph of a Function	2
3.3	Properties of Functions Determine Even and Odd Functions from a Graph • Identify Even and Odd Functions from an Equation • Use a Graph to Determine Where a Function Is Increasing, Decreasing, or Constant • Use a Graph to Locate Local Maxima and Local Minima • Use a Graph to Locate the Absolute Maximum and the Absolute Minimum • Use a Graphing Utility to Approximate Local Maxima and Local Minima and to Determine Where a Function Is Increasing or Decreasing • Find the Average Rate of Change of a Function	2
3.4	Library of Functions; Piecewise-defined Functions Graph the Functions Listed in the Library of Functions • Graph Piecewise-defined Functions	2
3.5	Graphing Techniques: Transformations Graph Functions Using Vertical and Horizontal Shifts • Graph Functions Using Compressions and Stretches • Graph Functions Using Reflections about the <i>x</i> -Axis and the <i>y</i> -Axis	2
3.6	Mathematical Models: Building Functions Build and Analyze Functions	2
	Chapter Review	2
	Chapter Test	2
	Cumulative Review	2
	Chapter Projects	2
Lin	ear and Quadratic Functions	2
4.1	Properties of Linear Functions and Linear Models Graph Linear Functions • Use Average Rate of Change to Identify Linear Functions • Determine Whether a Linear Function Is Increasing, Decreasing, or Constant • Build Linear Models from Verbal Descriptions	1
4.2	Building Linear Models from Data Draw and Interpret Scatter Diagrams • Distinguish between Linear and Nonlinear Relations • Use a Graphing Utility to Find the Line of Best Fit	2
4.3	Quadratic Functions and Their Properties Graph a Quadratic Function Using Transformations • Identify the Vertex and Axis of Symmetry of a Quadratic Function • Graph a Quadratic Function Using Its Vertex, Axis, and Intercepts • Find a Quadratic Function Given Its Vertex and One Other Point • Find the Maximum or Minimum Value of a Quadratic Function	2
4.4	Build Quadratic Models from Verbal Descriptions and from Data Build Quadratic Models from Verbal Descriptions • Build Quadratic Models from Data	3

	4.5	5 Inequalities Involving Quadratic Functions Solve Inequalities Involving a Quadratic Function				
		Chapter Review	315			
		Chapter Test	318			
		Cumulative Review	319			
		Chapter Projects	320			
5	Pol	ynomial and Rational Functions	321			
	5.1	Polynomial Functions and Models Identify Polynomial Functions and Their Degree • Graph Polynomial Functions Using Transformations • Identify the Real Zeros of a Polynomial Function and Their Multiplicity • Analyze the Graph of a Polynomial Function • Build Cubic Models from Data	322			
	5.2	Properties of Rational Functions Find the Domain of a Rational Function • Find the Vertical Asymptotes of a Rational Function • Find the Horizontal or Oblique Asymptote of a Rational Function	343			
	5.3	The Graph of a Rational Function Analyze the Graph of a Rational Function • Solve Applied Problems Involving Rational Functions	353			
	5.4	Polynomial and Rational Inequalities Solve Polynomial Inequalities • Solve Rational Inequalities	368			
	5.5	The Real Zeros of a Polynomial Function Use the Remainder and Factor Theorems • Use Descartes' Rule of Signs to Determine the Number of Positive and the Number of Negative Real Zeros of a Polynomial Function • Use the Rational Zeros Theorem to List the Potential Rational Zeros of a Polynomial Function • Find the Real Zeros of a Polynomial Function • Solve Polynomial Equations • Use the Theorem for Bounds on Zeros • Use the Intermediate Value Theorem	375			
	5.6	Complex Zeros; Fundamental Theorem of Algebra Use the Conjugate Pairs Theorem • Find a Polynomial Function with Specified Zeros • Find the Complex Zeros of a Polynomial Function	390			
		Chapter Review	396			
		<u>Chapter Test</u>	399			
		Cumulative Review	399			
		Chapter Projects	400			
6	Exp	oonential and Logarithmic Functions	402			
	6.1	Composite Functions Form a Composite Function • Find the Domain of a Composite Function	403			
	6.2	One-to-One Functions; Inverse Functions Determine Whether a Function Is One-to-One • Determine the Inverse of a Function Defined by a Map or a Set of Ordered Pairs • Obtain the Graph of the Inverse Function from the Graph of the Function • Find the Inverse of a Function Defined by an Equation	411			
	6.3	Exponential Functions Evaluate Exponential Functions \bullet Graph Exponential Functions \bullet Define the Number e \bullet Solve Exponential Equations	423			

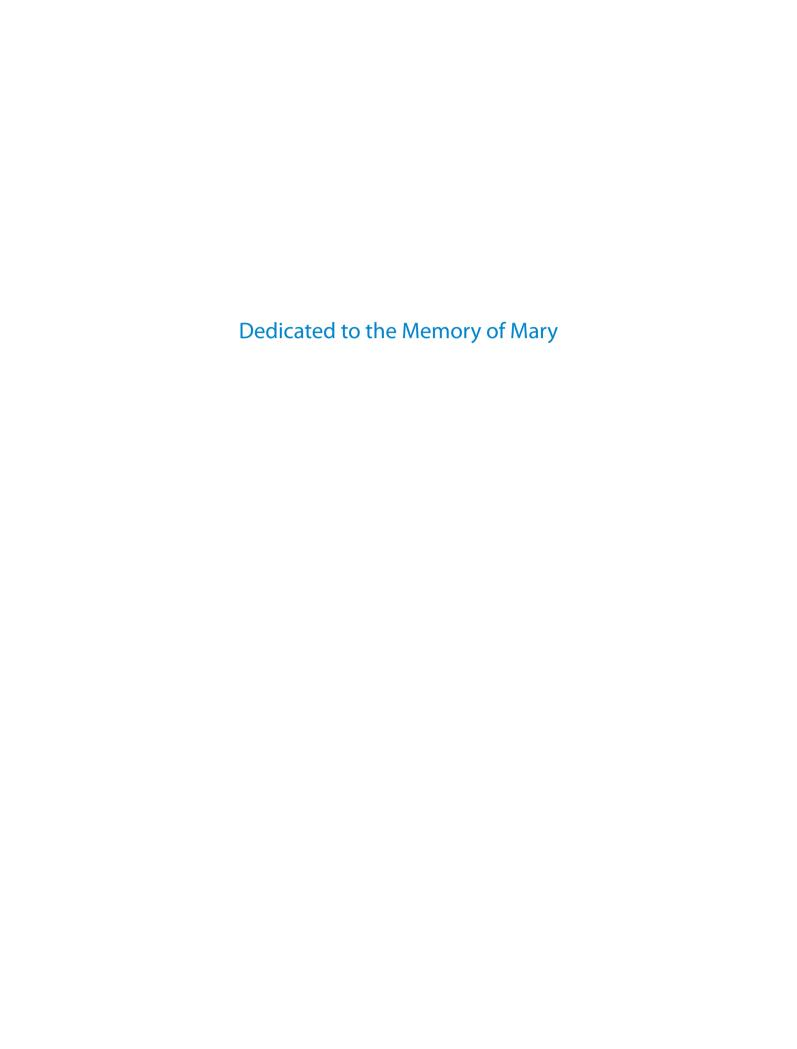
6.4	Change Exponential Statements to Logarithmic Statements and Logarithmic Statements to Exponential Statements • Evaluate Logarithmic Expressions • Determine the Domain of a Logarithmic Function • Graph Logarithmic Functions • Solve Logarithmic Equations	440
6.5	Properties of Logarithms Work with the Properties of Logarithms • Write a Logarithmic Expression as a Sum or Difference of Logarithms • Write a Logarithmic Expression as a Single Logarithm • Evaluate Logarithms Whose Base Is Neither 10 Nor e	452
6.6	Logarithmic and Exponential Equations Solve Logarithmic Equations • Solve Exponential Equations • Solve Logarithmic and Exponential Equations Using a Graphing Utility	461
6.7	Financial Models Determine the Future Value of a Lump Sum of Money • Calculate Effective Rates of Return • Determine the Present Value of a Lump Sum of Money • Determine the Rate of Interest or the Time Required to Double a Lump Sum of Money	468
6.8	Exponential Growth and Decay Models; Newton's Law; Logistic Growth and Decay Models Find Equations of Populations That Obey the Law of Uninhibited Growth • Find Equations of Populations That Obey the Law of Decay • Use Newton's Law of Cooling • Use Logistic Models	478
6.9	Building Exponential, Logarithmic, and Logistic Models from Data Build an Exponential Model from Data • Build a Logarithmic Model from Data • Build a Logistic Model from Data	489
	Chapter Review	497
	Chapter Test	502
	Cumulative Review	502
	Chapter Projects	503
Ana	alytic Geometry	506
7.1	Conics Know the Names of the Conics	507
7.2	The Parabola Analyze Parabolas with Vertex at the Origin \bullet Analyze Parabolas with Vertex at (h, k) \bullet Solve Applied Problems Involving Parabolas	508
7.3		
	The Ellipse Analyze Ellipses with Center at the Origin • Analyze Ellipses with Center at (h, k) • Solve Applied Problems Involving Ellipses	517
7.4	Analyze Ellipses with Center at the Origin • Analyze Ellipses with	527
7.4	Analyze Ellipses with Center at the Origin • Analyze Ellipses with Center at (h, k) • Solve Applied Problems Involving Ellipses The Hyperbola Analyze Hyperbolas with Center at the Origin • Find the Asymptotes of a Hyperbola • Analyze Hyperbolas with Center at (h, k) • Solve Applied	
7.4	Analyze Ellipses with Center at the Origin \bullet Analyze Ellipses with Center at (h, k) \bullet Solve Applied Problems Involving Ellipses The Hyperbola Analyze Hyperbolas with Center at the Origin \bullet Find the Asymptotes of a Hyperbola \bullet Analyze Hyperbolas with Center at (h, k) \bullet Solve Applied Problems Involving Hyperbolas	527
7.4	Analyze Ellipses with Center at the Origin \bullet Analyze Ellipses with Center at (h, k) \bullet Solve Applied Problems Involving Ellipses The Hyperbola Analyze Hyperbolas with Center at the Origin \bullet Find the Asymptotes of a Hyperbola \bullet Analyze Hyperbolas with Center at (h, k) \bullet Solve Applied Problems Involving Hyperbolas Chapter Review	527 540

Sys	tems of Equations and Inequalities	543
8.1	Systems of Linear Equations: Substitution and Elimination Solve Systems of Equations by Substitution • Solve Systems of Equations by Elimination • Identify Inconsistent Systems of Equations Containing Two Variables • Express the Solution of a System of Dependent Equations Containing Two Variables • Solve Systems of Three Equations Containing Three Variables • Identify Inconsistent Systems of Equations Containing Three Variables • Express the Solution of a System of Dependent Equations Containing Three Variables	544
8.2	Systems of Linear Equations: Matrices Write the Augmented Matrix of a System of Linear Equations • Write the System of Equations from the Augmented Matrix • Perform Row Operations on a Matrix • Solve a System of Linear Equations Using Matrices	559
8.3	Systems of Linear Equations: Determinants Evaluate 2 by 2 Determinants • Use Cramer's Rule to Solve a System of Two Equations Containing Two Variables • Evaluate 3 by 3 Determinants • Use Cramer's Rule to Solve a System of Three Equations Containing Three Variables • Know Properties of Determinants	574
8.4	Matrix Algebra Find the Sum and Difference of Two Matrices • Find Scalar Multiples of a Matrix • Find the Product of Two Matrices • Find the Inverse of a Matrix Solve a System of Linear Equations Using an Inverse Matrix	584
8.5	Partial Fraction Decomposition	601
	Decompose $\frac{P}{Q}$ Where Q Has Only Nonrepeated Linear Factors • Decompose $\frac{P}{Q}$ Where Q Has Repeated Linear Factors • Decompose $\frac{P}{Q}$ Where Q Has a Nonrepeated Irreducible Quadratic Factor • Decompose $\frac{P}{Q}$ Where Q Has a Repeated Irreducible Quadratic Factor	
8.6	Systems of Nonlinear Equations Solve a System of Nonlinear Equations Using Substitution • Solve a System of Nonlinear Equations Using Elimination	609
8.7	Systems of Inequalities Graph an Inequality • Graph a System of Inequalities	618
8.8	Linear Programming Set Up a Linear Programming Problem • Solve a Linear Programming Problem	625
	Chapter Review	632
	Chapter Test Chapter Test	636
	Cumulative Review	637
	Chapter Projects	637

9.1	Sequences Write the First Several Terms of a Sequence • Write the Terms of a Sequence Defined by a Recursive Formula • Use Summation Notation • Find the Sum of a Sequence	640
9.2	Arithmetic Sequences Determine Whether a Sequence Is Arithmetic • Find a Formula for an Arithmetic Sequence • Find the Sum of an Arithmetic Sequence	650
9.3	Geometric Sequences; Geometric Series Determine Whether a Sequence Is Geometric • Find a Formula for a Geometric Sequence • Find the Sum of a Geometric Sequence • Determine Whether a Geometric Series Converges or Diverges • Solve Annuity Problems	656
9.4	Mathematical Induction Prove Statements Using Mathematical Induction	667
9.5	The Binomial Theorem Evaluate $\binom{n}{j}$ • Use the Binomial Theorem	671
	Chapter Review	677
	ChantarTast	680
	Chapter Test	080
	Cumulative Review	680
Co	Cumulative Review	680
	Cumulative Review Chapter Projects	680 681
10.1	Cumulative Review Chapter Projects unting and Probability Counting Find All the Subsets of a Set • Count the Number of Elements in a Set	680 681 682
10.1	Cumulative Review Chapter Projects unting and Probability Counting Find All the Subsets of a Set • Count the Number of Elements in a Set • Solve Counting Problems Using the Multiplication Principle Permutations and Combinations Solve Counting Problems Using Permutations Involving n Distinct Objects • Solve Counting Problems Using Combinations • Solve Counting	680 681 682 683
10.1	Cumulative Review Chapter Projects Unting and Probability Counting Find All the Subsets of a Set • Count the Number of Elements in a Set • Solve Counting Problems Using the Multiplication Principle Permutations and Combinations Solve Counting Problems Using Permutations Involving n Distinct Objects • Solve Counting Problems Using Combinations • Solve Counting Problems Using Permutations Involving n Nondistinct Objects Probability Construct Probability Models • Compute Probabilities of Equally Likely Outcomes • Find Probabilities of the Union of Two Events • Use the	680 681 682 683
10.1	Cumulative Review Chapter Projects Unting and Probability Counting Find All the Subsets of a Set • Count the Number of Elements in a Set • Solve Counting Problems Using the Multiplication Principle Permutations and Combinations Solve Counting Problems Using Permutations Involving n Distinct Objects • Solve Counting Problems Using Combinations • Solve Counting Problems Using Permutations Involving n Nondistinct Objects Probability Construct Probability Models • Compute Probabilities of Equally Likely Outcomes • Find Probabilities of the Union of Two Events • Use the Complement Rule to Find Probabilities	680 681 682 683 688
10.1	Cumulative Review Chapter Projects Unting and Probability Counting Find All the Subsets of a Set • Count the Number of Elements in a Set • Solve Counting Problems Using the Multiplication Principle Permutations and Combinations Solve Counting Problems Using Permutations Involving n Distinct Objects • Solve Counting Problems Using Combinations • Solve Counting Problems Using Permutations Involving n Nondistinct Objects Probability Construct Probability Models • Compute Probabilities of Equally Likely Outcomes • Find Probabilities of the Union of Two Events • Use the Complement Rule to Find Probabilities Chapter Review	680 681 682 683 688

Appendix |

Graphing Utilities				
A.1	The Viewing Rectangle	A 1		
A.2	Using a Graphing Utility to Graph Equations	А3		
A.3	Using a Graphing Utility to Locate Intercepts and Check for Symmetry	A 5		
A.4	Using a Graphing Utility to Solve Equations	A6		
A.5	Square Screens	A8		
A.6	Using a Graphing Utility to Graph Inequalities	A9		
A.7	Using a Graphing Utility to Solve Systems of Linear Equations	A9		
Ans	wers	AN1		
Cre	Credits			
Ind	ex	I1		



Three Distinct Series

Students have different goals, learning styles, and levels of preparation. Instructors have different teaching philosophies, styles, and techniques. Rather than write one series to fit all, the Sullivans have written three distinct series. All share the same goal—to develop a high level of mathematical understanding and an appreciation for the way mathematics can describe the world around us. The manner of reaching that goal, however, differs from series to series.

Contemporary Series, Tenth Edition

The Contemporary Series is the most traditional in approach yet modern in its treatment of precalculus mathematics. Graphing utility coverage is optional and can be included or excluded at the discretion of the instructor: *College Algebra, Algebra & Trigonometry, Trigonometry: A Unit Circle Approach, Precalculus.*

Enhanced with Graphing Utilities Series, Sixth Edition

This series provides a thorough integration of graphing utilities into topics, allowing students to explore mathematical concepts and encounter ideas usually studied in later courses. Using technology, the approach to solving certain problems differs from the Contemporary Series, while the emphasis on understanding concepts and building strong skills does not: College Algebra, Algebra & Trigonometry, Precalculus.

Concepts through Functions Series, Third Edition

This series differs from the others, utilizing a functions approach that serves as the organizing principle tying concepts together. Functions are introduced early in various formats. This approach supports the Rule of Four, which states that functions are represented symbolically, numerically, graphically, and verbally. Each chapter introduces a new type of function and then develops all concepts pertaining to that particular function. The solutions of equations and inequalities, instead of being developed as stand-alone topics, are developed in the context of the underlying functions. Graphing utility coverage is optional and can be included or excluded at the discretion of the instructor: *College Algebra; Precalculus, with a Unit Circle Approach to Trigonometry; Precalculus, with a Right Triangle Approach to Trigonometry.*

The Contemporary Series

College Algebra, Tenth Edition

This text provides a contemporary approach to college algebra, with three chapters of review material preceding the chapters on functions. Graphing calculator usage is provided, but is optional. After completing this book, a student will be adequately prepared for trigonometry, finite mathematics, and business calculus.

Algebra & Trigonometry, Tenth Edition

This text contains all the material in *College Algebra*, but also develops the trigonometric functions using a right triangle approach and showing how it relates to the unit circle approach. Graphing techniques are emphasized, including a thorough discussion of polar coordinates, parametric equations, and conics using polar coordinates. Graphing calculator usage is provided, but is optional. After completing this book, a student will be adequately prepared for finite mathematics, business calculus, and engineering calculus.

Precalculus, Tenth Edition

This text contains one review chapter before covering the traditional precalculus topic of functions and their graphs, polynomial and rational functions, and exponential and logarithmic functions. The trigonometric functions are introduced using a unit circle approach and showing how it relates to the right triangle approach. Graphing techniques are emphasized, including a thorough discussion of polar coordinates, parametric equations, and conics using polar coordinates. Graphing calculator usage is provided, but is optional. The final chapter provides an introduction to calculus, with a discussion of the limit, the derivative, and the integral of a function. After completing this book, a student will be adequately prepared for finite mathematics, business calculus, and engineering calculus.

Trigonometry: a Unit Circle Approach, Tenth Edition

This text, designed for stand-alone courses in trigonometry, develops the trigonometric functions using a unit circle approach and showing how it relates to the right triangle approach. Graphing techniques are emphasized, including a thorough discussion of polar coordinates, parametric equations, and conics using polar coordinates. Graphing calculator usage is provided, but is optional. After completing this book, a student will be adequately prepared for finite mathematics, business calculus, and engineering calculus.

Preface to the Instructor

s a professor of mathematics at an urban public university for 35 years, I understand the varied needs of College Algebra students. Students range from being underprepared, with little mathematical background and a fear of mathematics, to being highly prepared and motivated. For some, this is their final course in mathematics. For others, it is preparation for future mathematics courses. I have written this text with both groups in mind.

A tremendous benefit of authoring a successful series is the broad-based feedback I receive from teachers and students who have used previous editions. I am sincerely grateful for their support. Virtually every change to this edition is the result of their thoughtful comments and suggestions. I hope that I have been able to take their ideas and, building upon a successful foundation of the ninth edition, make this series an even better learning and teaching tool for students and teachers.

Features in the Tenth Edition

A descriptive list of the many special features of *College Algebra* can be found on the endpapers in the front of this text.

This list places the features in their proper context, as building blocks of an overall learning system that has been carefully crafted over the years to help students get the most out of the time they put into studying. Please take the time to review this and to discuss it with your students at the beginning of your course. My experience has been that when students utilize these features, they are more successful in the course.

New to the Tenth Edition

- Retain Your Knowledge This new category of problems in the exercise set are based on the article "To Retain New Learning, Do the Math" published in the *Edurati Review*. In this article, Kevin Washburn suggests that "the more students are required to recall new content or skills, the better their memory will be." It is frustrating when students cannot recall skills learned earlier in the course. To alleviate this recall problem, we have created "Retain Your Knowledge" problems. These are problems considered to be "final exam material" that students can use to maintain their skills. All the answers to these problems appear in the back of the text, and all are programmed in MyMathLab.
- Guided Lecture Notes Ideal for online, emporium/ redesign courses, inverted classrooms, or traditional lecture classrooms. These lecture notes help students take thorough, organized, and understandable notes as they watch the Author in Action videos. They ask students to complete definitions, procedures, and examples based on the content of the videos and text. In addition, experience suggests that students learn by doing and understanding the why/how of the concept or

property. Therefore, many sections will have an exploration activity to motivate student learning. These explorations introduce the topic and/or connect it to either a real-world application or a previous section. For example, when the vertical-line test is discussed in Section 3.2, after the theorem statement, the notes ask the students to explain why the vertical-line test works by using the definition of a function. This challenge helps students process the information at a higher level of understanding.

- Illustrations Many of the figures now have captions to help connect the illustrations to the explanations in the body of the text.
- TI Screen Shots In this edition all the screen shots from the ninth edition have been replaced with screen shots using a TI-84Plus C. These updated screen shots help students visualize concepts clearly and help make stronger connections between equations, data, and graphs in full color.
- Chapter Projects, which apply the concepts of each chapter to a real-world situation, have been enhanced to give students an up-to-the-minute experience. Many projects are new and Internet-based, requiring the student to research information online in order to solve problems.
- Exercise Sets All the exercises in the text have been reviewed and analyzed for this edition, some have been removed, and new ones have been added. All time-sensitive problems have been updated to the most recent information available. The problem sets remain classified according to purpose.

The 'Are You Prepared?' problems have been improved to better serve their purpose as a just-in-time review of concepts that the student will need to apply in the upcoming section.

The *Concepts and Vocabulary* problems have been expanded and now include multiple-choice exercises. Together with the fill-in-the-blank and True/False problems, these exercises have been written to serve as reading quizzes.

Skill Building problems develop the student's computational skills with a large selection of exercises that are directly related to the objectives of the section. **Mixed Practice** problems offer a comprehensive assessment of skills that relate to more than one objective. Often these require skills learned earlier in the course.

Applications and Extensions problems have been updated. Further, many new application-type exercises have been added, especially ones involving information and data drawn from sources the student will recognize, to improve relevance and timeliness.

The *Explaining Concepts: Discussion and Writing* exercises have been improved and expanded to provide more opportunity for classroom discussion and group projects.

New to this edition, *Retain Your Knowledge* exercises consist of a collection of four problems in each exercise set that are based on material learned earlier in the course. They serve to keep information that has already been learned "fresh" in the mind of the student. Answers to all these problems appear in the Student Edition.

The *Review Exercises* in the Chapter Review have been streamlined, but they remain tied to the clearly expressed objectives of the chapter. Answers to all these problems appear in the Student Edition.

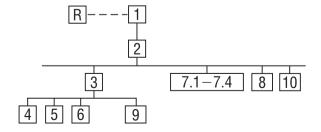
• Annotated Instructor's Edition As a guide, the author's suggestions for homework assignments are indicated by a blue underscore below the problem number. These problems are assignable in the MyMathLab as part of a "Ready-to-Go" course.

Content Changes in the Tenth Edition

- Section 3.1 The objective Find the Difference Quotient of a Function has been added.
- Section 5.1 The subsection Behavior of the Graph of a Polynomial Function Near a Zero has been removed.
- Section 5.3 A subsection has been added that discusses
 the role of multiplicity of the zeros of the denominator
 of a rational function as it relates to the graph near a
 vertical asymptote.
- Section 5.5 The objective Use Descartes' Rule of Signs has been included.
- **Section 5.5** The theorem Bounds on the Zeros of a Polynomial Function is now based on the traditional method of using synthetic division.

Using the Tenth Edition Effectively with Your Syllabus

To meet the varied needs of diverse syllabi, this text contains more content than is likely to be covered in a *College Algebra* course. As the chart illustrates, this text has been organized with flexibility of use in mind. Within a given chapter, certain sections are optional (see the details that follow the figure below) and can be omitted without loss of continuity.



Chapter R Review

This chapter consists of review material. It may be used as the first part of the course or later as a just-in-time review when

the content is required. Specific references to this chapter occur throughout the text to assist in the review process.

Chapter 1 Equations and Inequalities

Primarily a review of Intermediate Algebra topics, this material is a prerequisite for later topics. The coverage of complex numbers and quadratic equations with a negative discriminant is optional and may be postponed or skipped entirely without loss of continuity.

Chapter 2 Graphs

This chapter lays the foundation for functions. Section 2.5 is optional.

Chapter 3 Functions and Their Graphs

Perhaps the most important chapter. Section 3.6 is optional.

Chapter 4 Linear and Quadratic Functions

Topic selection depends on your syllabus. Sections 4.2 and 4.4 may be omitted without loss of continuity.

Chapter 5 Polynomial and Rational Functions

Topic selection depends on your syllabus.

Chapter 6 Exponential and Logarithmic Functions

Sections 6.1–6.6 follow in sequence. Sections 6.7, 6.8, and 6.9 are optional.

Chapter 7 Analytic Geometry

Sections 7.1–7.4 follow in sequence.

Chapter 8 Systems of Equations and Inequalities

Sections 8.2–8.7 may be covered in any order, but each requires Section 8.1. Section 8.8 requires Section 8.7.

Chapter 9 Sequences; Induction; The Binomial Theorem

There are three independent parts: Sections 9.1–9.3; Section 9.4; and Section 9.5.

Chapter 10 Counting and Probability

The sections follow in sequence.

Acknowledgments

Textbooks are written by authors, but evolve from an idea to final form through the efforts of many people. It was Don Dellen who first suggested this text and series to me. Don is remembered for his extensive contributions to publishing and mathematics.

Thanks are due to the following people for their assistance and encouragement to the preparation of this edition:

• From Pearson Education: Anne Kelly for her substantial contributions, ideas, and enthusiasm; Dawn Murrin, for her unmatched talent at getting the details right; Joseph Colella for always getting the reviews and pages to me on time; Peggy McMahon for directing the always difficult production process; Rose Kernan for handling liaison between the compositor and author; Peggy Lucas for her genuine interest in marketing this text;

Chris Hoag for her continued support and genuine interest; Greg Tobin for his leadership and commitment to excellence; and the Pearson Math and Science Sales team, for their continued confidence and personal support of my texts.

 Accuracy checkers: C. Brad Davis, who read the entire manuscript and accuracy checked answers. His attention to detail is amazing; Timothy Britt, for creating the Solutions Manuals and accuracy checking answers.

Finally, I offer my grateful thanks to the dedicated users and reviewers of my texts, whose collective insights form the backbone of each textbook revision.

James Africh, College of DuPage Steve Agronsky, Cal Poly State University Gererdo Aladro, Florida International University

Grant Alexander, Joliet Junior College Dave Anderson, South Suburban College Richard Andrews, Florida A&M University Joby Milo Anthony, University of Central Florida

James E. Arnold, University of Wisconsin-Milwaukee

Adel Arshaghi, Center for Educational Merit Carolyn Autray, University of West Georgia Agnes Azzolino, Middlesex County College Wilson P. Banks, Illinois State University Sudeshna Basu, Howard University Dale R. Bedgood, East Texas State University Beth Beno, South Suburban College Carolyn Bernath, Tallahassee Community College

Rebecca Berthiaume, Edison State College William H. Beyer, University of Akron Annette Blackwelder, Florida State University Richelle Blair, Lakeland Community College Kevin Bodden, Lewis and Clark College Jeffrey Boerner, University of Wisconsin-Stout Barry Booten, Florida Atlantic University Larry Bouldin, Roane State Community College

Bob Bradshaw, Ohlone College
Trudy Bratten, Grossmont College
Tim Bremer, Broome Community College
Tim Britt, Jackson State Community College
Michael Brook, University of Delaware
Joanne Brunner, Joliet Junior College
Warren Burch, Brevard Community College
Mary Butler, Lincoln Public Schools
Melanie Butler, West Virginia University
Jim Butterbach, Joliet Junior College
William J. Cable, University of

Wisconsin-Stevens Point Lois Calamia, Brookdale Community College Jim Campbell, Lincoln Public Schools Roger Carlsen, Moraine Valley Community College

Elena Catoiu, Joliet Junior College
Mathews Chakkanakuzhi, Palomar College
Tim Chappell, Penn Valley Community College
John Collado, South Suburban College
Alicia Collins, Mesa Community College
Nelson Collins, Joliet Junior College
Rebecca Connell, Troy University
Jim Cooper, Joliet Junior College
Denise Corbett, East Carolina University
Carlos C. Corona, San Antonio College
Theodore C. Coskey, South Seattle

Community College Rebecca Connell, Troy University Donna Costello, Plano Senior High School Paul Crittenden, University of Nebraska at Lincoln

John Davenport, East Texas State University Faye Dang, Joliet Junior College Antonio David, Del Mar College Stephanie Deacon, Liberty University Duane E. Deal, Ball State University Jerry DeGroot, Purdue North Central Timothy Deis, University of Wisconsin-Platteville

Joanna DelMonaco, Middlesex Community College

Vivian Dennis, Eastfield College Deborah Dillon, R. L. Turner High School Guesna Dohrman, Tallahassee Community College

Cheryl Doolittle, Iowa State University Karen R. Dougan, University of Florida Jerrett Dumouchel, Florida Community College at Jacksonville

Louise Dyson, Clark College
Paul D. East, Lexington Community College
Don Edmondson, University of Texas-Austin
Erica Egizio, Joliet Junior College
Jason Eltrevoog, Joliet Junior College
Christopher Ennis, University of Minnesota
Kathy Eppler, Salt Lake Community College
Ralph Esparza, Jr., Richland College
Garret J. Etgen, University of Houston
Scott Fallstrom, Shoreline Community College
Pete Falzone, Pensacola Junior College
Arash Farahmand, Skyline College
W.A. Ferguson, University of Illinois-Urbana/

Champaign
Iris B. Fetta, Clemson University
Mason Flake, student at Edison Community
College

Timothy W. Flood, Pittsburg State University Robert Frank, Westmoreland County Community College

Merle Friel, Humboldt State University Richard A. Fritz, Moraine Valley Community College

Dewey Furness, Ricks College
Mary Jule Gabiou, North Idaho College
Randy Gallaher, Lewis and Clark College
Tina Garn, University of Arizona
Dawit Getachew, Chicago State University
Wayne Gibson, Rancho Santiago College
Loran W. Gierhart, University of Texas at San
Antonio and Palo Alto College

Robert Gill, University of Minnesota Duluth Nina Girard, University of Pittsburgh at Johnstown

Sudhir Kumar Goel, Valdosta State University Adrienne Goldstein, Miami Dade College, Kendall Campus

Joan Goliday, Sante Fe Community College Lourdes Gonzalez, Miami Dade College, Kendall Campus

Frederic Gooding, Goucher College Donald Goral, Northern Virginia Community College

Sue Graupner, Lincoln Public Schools Mary Beth Grayson, Liberty University Jennifer L. Grimsley, University of Charleston Ken Gurganus, University of North Carolina James E. Hall, University of Wisconsin-Madison Judy Hall, West Virginia University Edward R. Hancock, DeVry Institute of Technology Julia Hassett, DeVry Institute, Dupage Christopher Hay-Jahans, University of South Dakota

Michah Heibel, Lincoln Public Schools LaRae Helliwell, San Jose City College Celeste Hernandez, Richland College Gloria P. Hernandez, Louisiana State University at Eunice

Brother Herron, Brother Rice High School Robert Hoburg, Western Connecticut State University

Lynda Hollingsworth, Northwest Missouri State University

Deltrye Holt, Augusta State University Charla Holzbog, Denison High School Lee Hruby, Naperville North High School Miles Hubbard, St. Cloud State University Kim Hughes, California State College-San Bernardino

Stanislav, Jabuka, University of Nevada, Reno Ron Jamison, Brigham Young University Richard A. Jensen, Manatee Community College

Glenn Johnson, Middlesex Community College Sandra G. Johnson, St. Cloud State University Tuesday Johnson, New Mexico State University

Susitha Karunaratne, Purdue University North Central

Moana H. Karsteter, Tallahassee Community College

Donna Katula, Joliet Junior College Arthur Kaufman, College of Staten Island Thomas Kearns, North Kentucky University Jack Keating, Massasoit Community College Shelia Kellenbarger, Lincoln Public Schools Rachael Kenney, North Carolina State University

John B. Klassen, North Idaho College Debra Kopcso, Louisiana State University Lynne Kowski, Raritan Valley Community College

Yelena Kravchuk, University of Alabama at Birmingham

Ray S. Kuan, Skyline College Keith Kuchar, Manatee Community College Tor Kwembe, Chicago State University Linda J. Kyle, Tarrant Country Jr. College H.E. Lacey, Texas A & M University Harriet Lamm, Coastal Bend College James Lapp, Fort Lewis College Matt Larson, Lincoln Public Schools Christopher Lattin, Oakton Community College Julia Ledet, Lousiana State University Adele LeGere, Oakton Community College Kevin Leith, University of Houston JoAnn Lewin, Edison College Jeff Lewis, Johnson County Community College Janice C. Lyon, Tallahassee Community College Jean McArthur, Joliet Junior College Virginia McCarthy, Iowa State University Karla McCavit, Albion College Michael McClendon, University of Central Oklahoma

Tom McCollow, DeVry Institute of Technology

Marilyn McCollum, North Carolina State University

Jill McGowan, Howard University Will McGowant, Howard University Angela McNulty, Joliet Junior College Laurence Maher, North Texas State University Jay A. Malmstrom, Oklahoma City Community College

Rebecca Mann, Apollo High School Lynn Marecek, Santa Ana College Sherry Martina, Naperville North High School Alec Matheson, Lamar University Nancy Matthews, University of Oklahoma James Maxwell, Oklahoma State University-Stillwater

Marsha May, Midwestern State University James McLaughlin, West Chester University Judy Meckley, Joliet Junior College David Meel, Bowling Green State University Carolyn Meitler, Concordia University Samia Metwali, Erie Community College Rich Meyers, Joliet Junior College Eldon Miller, University of Mississippi James Miller, West Virginia University Michael Miller, Iowa State University Kathleen Miranda, SUNY at Old Westbury Chris Mirbaha, The Community College of **Baltimore County**

Val Mohanakumar, Hillsborough Community College

Thomas Monaghan, Naperville North High School

Miguel Montanez, Miami Dade College, Wolfson Campus

Maria Montoya, Our Lady of the Lake University

Susan Moosai, Florida Atlantic University Craig Morse, Naperville North High School Samad Mortabit, Metropolitan State University Pat Mower, Washburn University Tammy Muhs, University of Central Florida A. Muhundan, Manatee Community College Jane Murphy, Middlesex Community College Richard Nadel, Florida International University Gabriel Nagy, Kansas State University Bill Naegele, South Suburban College Karla Neal, Lousiana State University Lawrence E. Newman, Holyoke Community College

Dwight Newsome, Pasco-Hernando Community College Denise Nunley, Maricopa Community Colleges James Nymann, University of Texas-El Paso Mark Omodt, Anoka-Ramsey Community College

Seth F. Oppenheimer, Mississippi State University

Leticia Oropesa, University of Miami Linda Padilla, Joliet Junior College

Sanja Pantic, University of Illinois at Chicago E. James Peake, Iowa State University Kelly Pearson, Murray State University Dashamir Petrela, Florida Atlantic University Philip Pina, Florida Atlantic University Charlotte Pisors, Baylor University Michael Prophet, University of Northern Iowa Laura Pyzdrowski, West Virginia University Carrie Quesnell, Weber State University Neal C. Raber, University of Akron Thomas Radin, San Joaquin Delta College Aibeng Serene Radulovic, Florida Atlantic University

Ken A. Rager, Metropolitan State College Kenneth D. Reeves, San Antonio College Elsi Reinhardt, Truckee Meadows Community College

Jose Remesar, Miami Dade College, Wolfson Campus

Jane Ringwald, Iowa State University Douglas F. Robertson, University of Minnesota, MPLS

Stephen Rodi, Austin Community College William Rogge, Lincoln Northeast High School

Howard L. Rolf, Baylor University Mike Rosenthal, Florida International University

Phoebe Rouse, Lousiana State University Edward Rozema, University of Tennessee at Chattanooga

Dennis C. Runde, Manatee Community College Alan Saleski, Loyola University of Chicago Susan Sandmeyer, Jamestown Community College

Brenda Santistevan, Salt Lake Community College

Linda Schmidt, Greenville Technical College Ingrid Scott, Montgomery College A.K. Shamma, University of West Florida Zachery Sharon, University of Texas at San Antonio

Martin Sherry, Lower Columbia College Carmen Shershin, Florida International University

Tatrana Shubin, San Jose State University Anita Sikes, Delgado Community College Timothy Sipka, Alma College Charlotte Smedberg, University of Tampa Lori Smellegar, Manatee Community College Gayle Smith, Loyola Blakefield Cindy Soderstrom, Salt Lake Community

College Leslie Soltis, Mercyhurst College John Spellman, Southwest Texas State University

Karen Spike, University of North Carolina Rajalakshmi Sriram, Okaloosa-Walton Community College

Katrina Staley, North Carolina Agricultural and Technical State University Becky Stamper, Western Kentucky University

Judy Staver, Florida Community College-South

Robin Steinberg, Pima Community College Neil Stephens, Hinsdale South High School Sonya Stephens, Florida A&M Univeristy Patrick Stevens, Joliet Junior College John Sumner, University of Tampa Matthew TenHuisen, University of North Carolina, Wilmington

Christopher Terry, Augusta State University Diane Tesar, South Suburban College Tommy Thompson, Brookhaven College Martha K. Tietze, Shawnee Mission Northwest High School

Richard J. Tondra, Iowa State University Florentina Tone, University of West Florida Suzanne Topp, Salt Lake Community College Marilyn Toscano, University of Wisconsin, Superior

Marvel Townsend, University of Florida Jim Trudnowski, Carroll College Robert Tuskey, Joliet Junior College Mihaela Vajiac, Chapman University-Orange Julia Varbalow, Thomas Nelson Community College-Leesville

Richard G. Vinson, University of South Alabama

Jorge Viola-Prioli, Florida Atlantic University Mary Voxman, University of Idaho Jennifer Walsh, Daytona Beach Community College

Donna Wandke, Naperville North High School Timothy L. Warkentin, Cloud County Community College

Melissa J. Watts, Virginia State University Hayat Weiss, Middlesex Community College Kathryn Wetzel, Amarillo College Darlene Whitkenack, Northern Illinois University

Suzanne Williams, Central Piedmont Community College

Larissa Williamson, University of Florida Christine Wilson, West Virginia University Brad Wind, Florida International University Anna Wiodarczyk, Florida International University

Mary Wolyniak, Broome Community College

Canton Woods, Auburn University Tamara S. Worner, Wayne State College Terri Wright, New Hampshire Community Technical College, Manchester

Aletheia Zambesi, University of West Florida George Zazi, Chicago State University Steve Zuro, Joliet Junior College

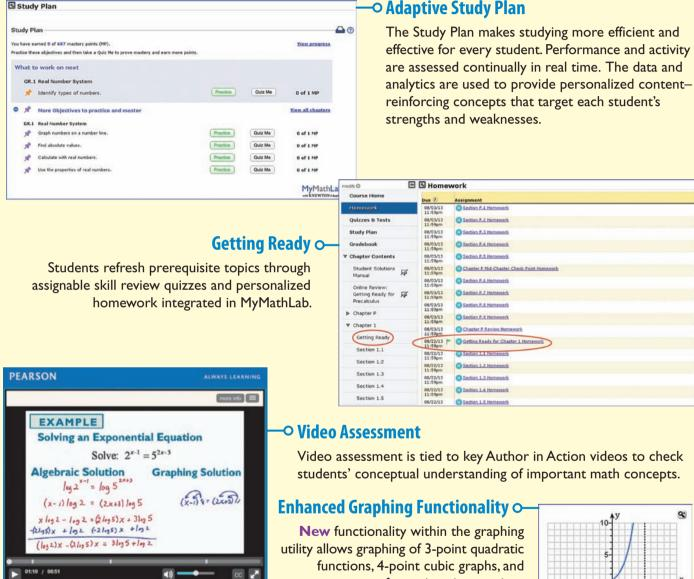
Michael Sullivan

Chicago State University

Resources for Success

MyMathLab® Online Course (access code required)

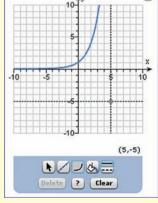
MyMathLab delivers proven results in helping individual students succeed. It provides engaging experiences that personalize, stimulate, and measure learning for each student. And it comes from an experienced partner with educational expertise and an eye on the future. MyMathLab helps prepare students and gets them thinking more conceptually and visually through the following features:



transformations in exercises.

Skills for Success Modules are integrated within the MyMathLab course to help students succeed in collegiate courses and prepare for future professions.

Retain Your Knowledge These new exercises support ongoing review at the course level and help students maintain essential skills.



Study Plan

Instructor Resources

Additional resources can be downloaded from **www.pearsonhighered.com** or hardcopy resources can be ordered from your sales representative.

Ready to Go MyMathLab® Course

Now it is even easier to get started with MyMathLab. The Ready to Go MyMathLab course option includes author-chosen preassigned homework, integrated review, and more.

TestGen®

TestGen® (www.pearsoned.com/testgen) enables instructors to build, edit, print, and administer tests using a computerized bank of questions developed to cover all the objectives of the text.

PowerPoint® Lecture Slides

Fully editable slides correlated with the text.

Annotated Instructor's Edition

Shorter answers are on the page beside the exercises. Longer answers are in the back of the text.

Instructor Solutions Manual

Includes fully worked solutions to all exercises in the text.

Mini Lecture Notes

Includes additional examples and helpful teaching tips, by section.

Online Chapter Projects

Additional projects that give students an opportunity to apply what they learned in the chapter.

Student Resources

Additional resources to enhance student success:

Lecture Video

Author in Action videos are actual classroom lectures with fully worked out examples presented by Michael Sullivan, III. All video is assignable within MyMathlab.

Chapter Test Prep Videos

Students can watch instructors work through step-by-step solutions to all chapter test exercises from the text. These are available in MyMathlab and on YouTube.

Student Solutions Manual

Provides detailed worked-out solutions to oddnumbered exercises.

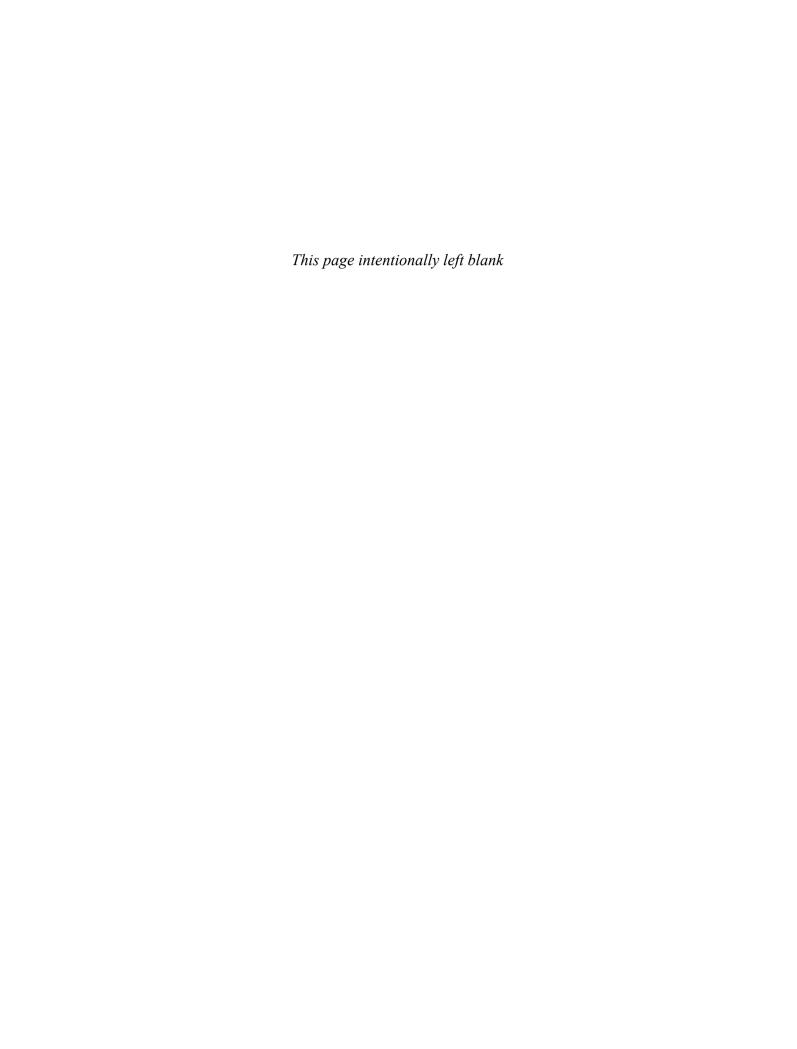
Guided Lecture Notes

These lecture notes assist students in taking thorough, organized, and understandable notes while watching Author in Action videos. Students actively participate in learning the how/why of important concepts through explorations and activities. The Guided Lecture Notes are available as PDF's and customizable Word files in MyMathLab. They can also be packaged with the text and the MyMathLab access code.

Algebra Review

Four chapters of Intermediate Algebra review. Perfect for a slower-paced course or for individual review.





Applications Index

Acoustics

amplifying sound, 500 loudness of sound, 451 whispering galleries, 523–524

Aeronautics

Challenger disaster, 488

Agriculture

farm management, 631 farm workers in U.S., 487 field enclosure, 616 milk production, 494 minimizing cost, 631 watering a field, 102

Air travel

distance between two planes, 262 flight time and ticket price, 289 parking at O'Hare International Airport, 245

Archaeology

age of ancient tools, 480–481 age of fossil, 486 age of tree, 486 date of prehistoric man's death, 500

Architecture

brick staircase, 655, 679
Burj Khalifa building, 31
floor design, 653–654, 679
football stadium seating, 655
mosaic design, 655, 679
Norman window, 37, 309
parabolic arch, 309
racetrack design, 526
special window, 309, 317
stadium construction, 655
window design, 309
window dimensions, 102

Art

framing a painting, 146

Astronomy

distance from Earth to its moon, 29 distances of planets from Sun, 649 light-year, 29 planetary orbits Earth, 526 elliptical, 526 Jupiter, 526 Mars, 526 Pluto, 526

Aviation

orbital launches, 556

Biology

alcohol and driving, 447, 452 bacterial growth, 479–480, 493 E-coli, 235, 275 blood types, 687–688 bone length, 317–318 cricket chirp rate and temperature, 311 healing of wounds, 437, 451 maternal age versus Down syndrome, 290 yeast biomass as function of time, 492

Business

advertising, 318

automobile production, 409, 572 blending coffee, 141 candy bar size, 103 checkout lines, 706 clothing store, 708 commissions, 317 cookie orders, 635 copying machines, 146 cost of can, 364, 367 of commodity, 410 of manufacturing, 29, 141, 374, 624-625 marginal, 301, 317 minimizing, 317, 631, 636 of printing, 337 of production, 234, 409, 599, 636 of transporting goods, 246 cost equation, 180, 192 cost function, 282 average, 217 demand for candy, 192 demand equation, 317, 400 depreciation, 402 discount pricing, 91, 92, 410 drive-thru rate at Burger King, 433 at Citibank, 437, 451 at McDonald's, 438 equipment depreciation, 665 ethanol production, 493 expense computation, 142 farm workers in U.S., 487 Jiffy Lube's car arrival rate, 437, 451 managing a meat market, 631 milk production, 494 mixing candy, 141 mixing nuts, 141 orange juice production, 572 precision ball bearings, 29 presale orders, 556 price markup, 91 of new car, 129 product design, 632 production scheduling, 631

product promotion, 181 profit, 599-600 maximizing, 629-630, 631-632 profit function, 213 rate of return on, 475 restaurant management, 556 revenue, 141, 301, 314-315 airline, 632 of clothing store, 589 daily, 301 from digital music, 259 from football seating, 666 maximizing, 301, 308 monthly, 301 theater, 557 revenue equation, 192 RV rental, 318-319 salary, 410, 655 gross, 212 increases in, 665, 679 commission on, 128-129 of movie theater ticket, 544, 548-549, 556 net, 156 salvage value, 500 straight-line depreciation, 278–279, 282 supply and demand, 279-280, 282 tax, 374 theater attendance, 92 toy truck manufacturing, 624-625 transporting goods, 625 truck rentals, 180, 282-283 unemployment, 709 wages of car salesperson, 180 hourly, 89, 91

Calculus

absolute maximum/minimum in, 228 area under a curve, 234, 260 asymptotes in, 346-347 average rate of change in, 230 cylinder inscribed in a cone, 264 cylinder inscribed in a sphere, 264 difference quotient in, 205-206, 212, 439, ex in, 431–432 expression as single quotient in, 77 expressions with rational exponents in, 77 factoring in, 54, 58, 80 filling conical tank, 265 functions approximated by polynomial functions in, 342 increasing/decreasing functions in, 225-226 inequalities involving absolute value in,

XXVi Applications Index

infinite geometric series, 660 infinite limits, 332 Intermediate Value Theorem, 384, 385 limit notation in, 660 limits at infinity, 332 local maxima/minima in, 227 open box construction, 265 partial fraction decomposition, 602 quadratic equations in, 99–100, 102 reducing expression to lowest terms in, 72 secant line in, 231 Simpson's rule, 309 wire into geometric shapes, 264

Carpentry. See also Construction

pitch, 182

Chemistry, 91

alpha particles, 539 decomposition reactions, 487 drug concentration, 366 gas laws, 193 mixing acids, 146 pH, 450 purity of gold, 142 radioactive decay, 486, 493–494, 500, 632 radioactivity from Chernobyl, 487 reactions, 309 salt solutions, 142, 146 sugar molecules, 142 volume of gas, 128

Combinatorics

airport codes, 689 binary codes, 708 birthday permutations, 691, 695, 696, 702-703, 707, 708-709 blouses and skirts combinations, 687 book arrangements, 695 box stacking, 695 code formation, 695 combination locks, 696 committee formation, 693, 695-696, 708 Senate committees, 696 flag arrangement, 694, 708 gender composition of children in family, 700 letter codes, 689 license plate possibilities, 695, 708, 709 lining up people, 690, 695 number formation, 687, 695, 696, 709 objects selection, 696 seating arrangements, 708 shirts and ties combinations, 687 telephone numbers, 708

Communications

cell phone towers, 495 installing cable TV, 265 international call plan, 283 phone charges, 282

two-symbol codewords, 686

word formation, 693-694, 696, 709

satellite dish, 513–514, 515 spreading of rumors, 437, 451 tablet service, 245 wireless data plan, 198, 234–235, 271–272

Computers and computing

comparing tablets, 103 graphics, 600–601 households owning computers, 487 Internet searches, 112 iPod storage capacity, 283 laser printers, 142 three-click rule, 600 website design, 600 website map, 600 Word users, 487

Construction

of border around a garden, 103 of border around a pool, 103 of box, 99-100, 102, 616 closed, 269 open, 265 of brick staircase, 679 of can, 398 of coffee can, 143 of cylindrical tube, 616 of enclosures around garden, 142 around pond, 142 maximizing area of, 304, 308, 317 of fencing, 304, 308, 317, 616 minimum cost for, 366 of flashlight, 515 of headlight, 515 installing cable TV, 265 patio dimensions, 103 of rain gutter, 309 of ramp access ramp, 181 of rectangular field enclosure, 308 of stadium, 309, 655 of steel drum, 367 of swimming pool, 37, 38 TV dish, 515 vent pipe installation, 526

Cryptography

matrices in, 600

Decorating

Christmas tree, 32

Demographics

birth rate age of mother and, 311 of unmarried women, 301 diversity index, 450 divorced population, 306–307 marital status, 688 mosquito colony growth, 486 population. *See* Population rabbit colony growth, 648

Design

of box with minimum surface area, 367

Direction

of fireworks display, 538 of lightning strikes, 538

Distance

Bermuda Triangle, 38 bicycle riding, 222 of explosion, 539 height of bouncing ball, 665, 679 of Great Pyramid of Cheops, 38 of Mt. Everest, 29 from home, 222 of hot-air balloon from intersection, 156 from intersection, 264 limiting magnitude of telescope, 500 pendulum swings, 661, 665 range of airplane, 143 of search and rescue, 146 sound to measure, 118-119 stopping, 213, 301, 422 of storm, 145 traveled by wheel, 37 between two moving vehicles, 156 toward intersection, 264 between two planes, 262 visibility of Gibb's Hill Lighthouse beam, 38 visual, 38 walking, 222

Economics

Consumer Price Index (CPI), 477 demand equations, 400 federal stimulus package of 2009, 476 inflation, 476 IS-LM model in, 557 marginal propensity to consume, 666 multiplier, 666 national debt, 235 participation rate, 213 per capita federal debt, 476 poverty rates, 341 poverty threshold, 157 relative income of child, 600 unemployment, 709

Education

age distribution of community college, 709
college costs, 476, 665
college tuition and fees, 599
computing grades, 129
degrees awarded, 685
doctorates, 706
faculty composition, 707
field trip, 374
fraternity purchase, 103
funding a college education, 500

GPA and work relationship, 103 grades, 91 learning curve, 438, 451 maximum level achieved, 637-638 median earnings and level of, 103 multiple-choice test, 695 probability of acceptance to college, spring break, 631 student loan, 270 interest on, 599 true/false test, 695 video games and grade-point average,

Electricity, 91

cost of, 243 current in RC circuit, 438 current in RL circuit, 438, 451 impedance, 112 Kirchhoff's Rules, 557, 573 Ohm's law, 126 parallel circuits, 112 resistance in, 352 rates for, 129, 180 resistance, 70, 72, 193, 196, 352 voltage foreign, 29 household, 133 U.S., 29

Electronics. See also Computers and computing

microphones, 166

Energy

nuclear power plant, 538-539 solar, 166 solar heat, 516 thermostat control, 259

Engineering

bridges Golden Gate, 305-306 parabolic arch, 317, 516 semielliptical arch, 525, 526, 541 suspension, 309, 515-516 crushing load, 119 Gateway Arch (St. Louis), 516 grade of mountain trail, 617 of road, 182 horsepower, 193 maximum weight supportable by pine, 190 safe load for a beam, 193 searchlight, 516, 540-541 whispering galleries, 525

Entertainment

Demon Roller Coaster customer rate, 438 theater revenues, 557

Environment

endangered species, 437 lake pollution control laws, 648 oil leakage, 409

Finance, 91. See also Investment(s)

balancing a checkbook, 29 bills in wallet, 709 cable rates, 494 clothes shopping, 637 college costs, 476, 665 computer system purchase, 475 cost of car, 92, 180 of car rental, 246 of electricity, 243 of fast food, 556 minimizing, 317, 366 of natural gas, 245 of pizza, 92 of printing, 337 of trans-Atlantic travel, 212-213, 221 cost equation, 192 cost function, 282 cost minimization, 301 credit cards balance on, 609 debt, 648 interest on, 475 payment, 246, 648 depreciation, 437 of car, 467, 503 discounts, 410 division of money, 88, 91 effective rate of interest, 472 electricity rates, 180 federal stimulus package of 2009, 476 financial planning, 136–137, 556, 569–570, 572

foreign exchange, 410 fraternity purchase, 103 funding a college education, 500 future value of money, 341-342 gross salary, 212 income versus crime rate, 496 inheritance, 146

life cycle hypothesis, 310 loans, 141

car, 648 interest on, 81, 136, 145, 147-148, 270,

repayment of, 475 student, 599

median earnings and level of education,

mortgages, 477 fees, 246

interest rates on, 476 payments, 189, 192, 196

second, 476

price appreciation of homes, 475

refunds, 557

revenue equation, 192

revenue maximization, 301, 302-304, 308 rich man's promise, 666 salary options, 666 sales commission, 128-129 saving for a car, 475 for a home, 665 savings accounts interest, 475 selling price of a home, 197 sinking fund, 665 taxes, 282 e-filing returns, 235 federal income, 246, 410, 422 luxury, 282 truck rentals, 281 used-car purchase, 475 water bills, 129

Food and nutrition

animal, 632 calories, 92 candy, 288 color mix of candy, 709 cooler contents, 709 cooling time of pizza, 486 fast food, 556, 558 Girl Scout cookies, 706 hospital diet, 558, 572 ice cream, 631 "light" foods, 129 number of possible meals, 685-686 raisins, 288-289 soda and hot dogs buying combinations, warming time of beer stein, 487

Forestry

wood product classification, 485

Games

coin toss, 699 die rolling, 698-699, 700, 709 grains of wheat on a chess board, 666 lottery, 709, 710-711

Gardens and gardening. See also Landscaping

border around, 103 enclosure for, 142

Geology

earthquakes, 452

Geometry

balloon volume, 409 circle area of, 141 center of, 188 circumference of, 28, 141 equation of, 583 inscribed in square, 263 radius of, 188, 616 collinear points, 583

cone volume, 193, 410 cube length of edge of, 389 surface area of, 29 volume of, 29 cylinder inscribing in cone, 264 inscribing in sphere, 264 volume of, 193, 410 Descartes's method of equal roots, 616-617 equation of line, 583 polygon area of, 583 diagonals of, 103 Pythagorean Theorem, 102 rectangle area of, 28, 212, 261-262, 269 dimensions of, 92, 102, 146, 616 inscribed in circle, 263 inscribed in ellipse, 526 inscribed in semicircle, 263 perimeter of, 28 semicircle inscribed in, 264 sphere surface area of, 28 volume of, 28 square area of, 37, 141 diagonals of, 156 perimeter of, 141 surface area of balloon, 409 of cube, 29 of sphere, 28 triangle area of, 28, 583 equilateral, 28, 156 inscribed in circle, 264 isosceles, 212, 616 medians of, 155 Pascal's, 648 perimeter of, 28

Government

federal debt, 235 per capita, 476 federal income tax, 213, 246, 410, 422 e-filing returns, 235 federal stimulus package of 2009, federal tax withholding, 129 first-class mail, 247

Health. See also Medicine

age versus total cholesterol, 495 cigarette use among teens, 181 exercising, 129 expenditures on, 213 heartbeats during exercise, 276-277 ideal body weight, 422 life cycle hypothesis, 310 life expectancy, 128

Home improvement. See also Construction

painting a house, 558

Housing

apartment rental, 310 number of rooms in, 212 price appreciation of homes,

Investment(s), 88, 91, 141, 145

annuity, 662-663, 665 in bonds, 632 Treasuries, 572, 573, 622, 624, 626 zero-coupon, 473, 476 in CDs, 472, 632 compound interest on, 468-469, 470, 471-472, 475-476 diversified, 558 dividing, 247 doubling of, 473-474, 476 effective rate of interest, 472 finance charges, 475 in fixed-income securities, 476, 632 401K, 665, 679 growth rate for, 475-476 IRA, 476, 662–663, 665 mutual fund growth over time, return on, 475, 631, 632 savings account, 471–472 in stock analyzing, 320 appreciation, 475 beta, 273, 320 NASDAQ stocks, 695 NYSE stocks, 695 portfolios of, 688 price of, 666 time to reach goal, 475, 477 tripling of, 474, 476

Landscaping. See also Gardens and gardening

pond enclosure, 317 rectangular pond border, 317 tree planting, 572

Law and law enforcement

income vs. crime rate, 496 motor vehicle thefts, 706 violent crimes, 213

Leisure and recreation

cable TV, 265 rates, 494 community skating rink, 270 Ferris wheel, 187 field trip, 374 video games and grade-point average,

Mechanics, 91. See also Physics Medicine. See also Health

age versus total cholesterol, 495 cancer breast, 493 pancreatic, 437 drug concentration, 234, 366 drug medication, 437, 451 healing of wounds, 437, 451 spreading of disease, 501

Meteorology

weather balloon height and atmospheric pressure, 491

Miscellaneous

banquet seating, 631 bending wire, 616 citrus ladders, 655 coffee container, 504 cross-sectional area of beam, 213, 220 curve fitting, 557, 572, 635 diameter of copper wire, 29 drafting error, 156 motor, 29 pet ownership, 706 reading books, 133 surface area of balloon, 409 volume of balloon, 409 wire enclosure area, 264

Mixtures. See also Chemistry

blending coffees, 137-138, 141, 147, 625, 635 blending teas, 141 cement, 143 mixed nuts, 141, 556, 625, 635 mixing candy, 141 solutions, 556 water and antifreeze, 142

Motion. See also Physics

of golf ball, 220-221 revolutions of circular disk, 37 tortoise and the hare race, 616 uniform, 138-139, 141

Motor vehicles

used-car purchase, 475

alcohol and driving, 447, 452 automobile production, 409, 572 average car speed, 143 brake repair with tune-up, 709 depreciation, 402 depreciation of, 467, 503 with Global Positioning System (GPS), 501 loans for, 648 markup of new car, 129 runaway car, 315 speed and miles per gallon, 310-311 stopping distance, 213, 301, 422 theft of, 706

Music

revenues from, 259

Optics

intensity of light, 193 lensmaker's equation, 72 light obliterated through glass, 437 mirrors, 539 reflecting telescope, 516

Pediatrics

height vs. head circumference, 289, 422

Pharmacy

vitamin intake, 557, 573

Physics, 91 bouncing balls, 679 diameter of atom, 29 Doppler effect, 366 effect of elevation on weight, 221 falling objects, 192 force, 141 of attraction between two bodies, 192 of wind on a window, 191, 193 gravity, 352, 374 on Earth, 212, 422 on Jupiter, 212 heat loss, 190, 196 horsepower, 193 intensity of light, 146, 193 kinetic energy, 141, 193 maximum weight supportable by pine, 190 missile trajectory, 320 Newton's law, 192 Ohm's law, 126 pendulum motion, 119, 661 period, 259-260, 422 simple pendulum, 192 pressure, 141, 192 projectile motion, 102-103, 304-305,

artillery, 315 safe load for a beam, 193 sound to measure distance, 118-119

308-309

speed of sound, 133

stress of materials, 193 stretching a spring, 192 tension, 671

thrown object, 146 ball, 310, 314

uniform motion, 141, 146, 264 velocity down inclined planes, 80 vertically propelled object, 314 vibrating string, 192

wavelength of visible light, 29 weight, 193, 196 work, 141

Population. See also Demographics

bacteria, 439, 486, 493 decline in, 486

E-coli growth, 235, 275 of endangered species, 487 of fruit fly, 484 as function of age, 212 growth in, 486 insect, 352, 486 of trout, 648 of United States, 467, 494, 681 of world, 467, 495, 500, 639

Probability

of birthday shared by people in a room, 487 checkout lines, 706 classroom composition, 706 exponential, 433, 437-438, 451 household annual income, 706 Poisson, 438 "Price is Right" games, 706 of winning a lottery, 707

Psychometrics

IQ tests, 129

Pyrotechnics

fireworks display, 538

Rate. See also Speed

of emptying fuel tanks, 146 oil tankers, 143 a pool, 143 a tub, 143 prices of fast food, 558 speed average, 143 of current, 141 of cyclist, 143 of motorboat, 141 of moving walkways, 141-142 per gallon rate and, 310-311 of plane, 143 of sound, 133 of water use, 260

Real estate

commission, 128–129 housing prices, 398 mortgage loans, 477

Recreation

bungee jumping, 374 Demon Roller Coaster customer rate, 438 online gambling, 706

Seismology

calibrating instruments, 54

Sequences. See also Combinatorics

ceramic tile floor design, 653-654 Drury Lane Theater, 655 football stadium seating, 655 seats in amphitheater, 655

Speed

of current, 635 as function of time, 222, 264 wind, 556

Sports

baseball, 696, 708 diamond, 156 Little League, 156 on-base percentage, 284-285 World Series, 696 basketball, 696 free throws, 220 granny shots, 220 biathlon, 143 bungee jumping, 374 exacta betting, 709 football, 142, 526 defensive squad, 696 field design, 103 seating revenue, 666 golf, 220-221, 496 Olympic heroes, 143 races, 142, 146, 613-614, 616 relay runners, 708 tennis, 142

Statistics. See Probability

Surveys

of appliance purchases, 687 data analysis, 684, 687 stock portfolios, 688 of summer session attendance, 687 of TV sets in a house, 706

Temperature

of air parcel, 655 body, 29, 133 conversion of, 410, 422 cooling time of pizza, 486 cricket chirp rate and, 311 Fahrenheit from Celsius conversion, measuring, 180-181 after midnight, 341 relationship between scales, 259 of skillet, 500 warming time of beer stein, 487 wind chill factor, 501

for beer stein to warm, 487 to go from an island to a town, 265 hours of daylight, 400-401, 505 for pizza to cool, 486 for rescue at sea, 146

Travel. See also Air travel

drivers stopped by the police, 503 driving to school, 192 parking at O'Hare International Airport, 245

XXX /

Applications Index

Volume

of gasoline in tank, 80 of ice in skating rink, 270 of water in cone, 265

Weapons

artillery, 315 cannons, 320

Weather

atmospheric pressure, 437, 451 cooling air, 655 hurricanes, 341 lightning and thunder, 145 lightning strikes, 535–536, 538 probability of rain, 702 relative humidity, 438


weather satellites, 187 wind chill, 246–247, 501

Work

constant rate jobs, 636 GPA and, 103 working together, 140, 142, 146

College Algebra

Tenth Edition



Review



A Look Ahead •••

Chapter R, as the title states, contains review material. Your instructor may choose to cover all or part of it as a regular chapter at the beginning of your course or later as a just-in-time review when the content is required. Regardless, when information in this chapter is needed, a specific reference to this chapter will be made so you can review.

Outline

- R.1 Real Numbers
- R.2 Algebra Essentials
- **R.3** Geometry Essentials
- **R.4** Polynomials
- **R.5** Factoring Polynomials
- **R.6** Synthetic Division
- **R.7** Rational Expressions
- **R.8** *n*th Roots; Rational Exponents

R.1 Real Numbers

PREPARING FOR THIS TEXT Before getting started, read "To the Student" at the front of this text.

OBJECTIVES 1 Work with Sets (p. 2)

- 2 Classify Numbers (p. 4)
- 3 Evaluate Numerical Expressions (p. 8)
- 4 Work with Properties of Real Numbers (p. 9)

1 Work with Sets

A set is a well-defined collection of distinct objects. The objects of a set are called its elements. By well-defined, we mean that there is a rule that enables us to determine whether a given object is an element of the set. If a set has no elements, it is called the **empty set**, or **null set**, and is denoted by the symbol \emptyset .

For example, the set of **digits** consists of the collection of numbers 0, 1, 2, 3, 4, 5, 6, 7, 8, and 9. If we use the symbol D to denote the set of digits, then we can write

$$D = \{0, 1, 2, 3, 4, 5, 6, 7, 8, 9\}$$

In this notation, the braces { } are used to enclose the objects, or **elements**, in the set. This method of denoting a set is called the **roster method**. A second way to denote a set is to use **set-builder notation**, where the set D of digits is written as



EXAMPLE I Using Set-builder Notation and the Roster Method

- (a) $E = \{x | x \text{ is an even digit}\} = \{0, 2, 4, 6, 8\}$
- (b) $O = \{x | x \text{ is an odd digit}\} = \{1, 3, 5, 7, 9\}$

Because the elements of a set are distinct, we never repeat elements. For example, we would never write $\{1, 2, 3, 2\}$; the correct listing is $\{1, 2, 3\}$. Because a set is a collection, the order in which the elements are listed is immaterial. {1, 2, 3}, $\{1,3,2\}$, $\{2,1,3\}$, and so on, all represent the same set.

If every element of a set A is also an element of a set B, then A is a **subset** of B, which is denoted $A \subseteq B$. If two sets A and B have the same elements, then A equals B, which is denoted A = B.

For example, $\{1, 2, 3\} \subseteq \{1, 2, 3, 4, 5\}$ and $\{1, 2, 3\} = \{2, 3, 1\}$.

DEFINITION

If A and B are sets, the **intersection** of A with B, denoted $A \cap B$, is the set consisting of elements that belong to both A and B. The union of A with B, denoted $A \cup B$, is the set consisting of elements that belong to either A or B, or both.

EXAMPLE 2 Finding the Intersection and Union of Sets

Let
$$A = \{1, 3, 5, 8\}, B = \{3, 5, 7\}, \text{ and } C = \{2, 4, 6, 8\}.$$
 Find:

- (a) $A \cap B$ (b) $A \cup B$ (c) $B \cap (A \cup C)$

3

Solution

- (a) $A \cap B = \{1, 3, 5, 8\} \cap \{3, 5, 7\} = \{3, 5\}$
- (b) $A \cup B = \{1, 3, 5, 8\} \cup \{3, 5, 7\} = \{1, 3, 5, 7, 8\}$
- (c) $B \cap (A \cup C) = \{3, 5, 7\} \cap [\{1, 3, 5, 8\} \cup \{2, 4, 6, 8\}]$ = $\{3, 5, 7\} \cap \{1, 2, 3, 4, 5, 6, 8\} = \{3, 5\}$

~ Now Work Problem 15

Usually, in working with sets, we designate a **universal set** U, the set consisting of all the elements that we wish to consider. Once a universal set has been designated, we can consider elements of the universal set not found in a given set.

DEFINITION

If A is a set, the **complement** of A, denoted \overline{A} , is the set consisting of all the elements in the universal set that are not in A.*

EXAMPLE 3

Finding the Complement of a Set

If the universal set is $U = \{1, 2, 3, 4, 5, 6, 7, 8, 9\}$ and if $A = \{1, 3, 5, 7, 9\}$, then $\overline{A} = \{2, 4, 6, 8\}.$

It follows from the definition of complement that $A \cup \overline{A} = U$ and $A \cap \overline{A} = \emptyset$. Do you see why?

Now Work PROBLEM 19

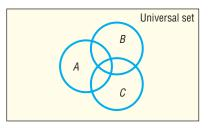
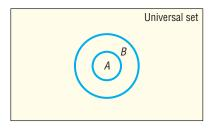


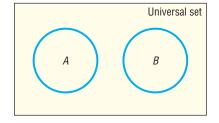
Figure 1 Venn diagram

It is often helpful to draw pictures of sets. Such pictures, called **Venn diagrams**, represent sets as circles enclosed in a rectangle, which represents the universal set. Such diagrams often help us to visualize various relationships among sets. See Figure 1.

If we know that $A \subseteq B$, we might use the Venn diagram in Figure 2(a). If we know that A and B have no elements in common—that is, if $A \cap B = \emptyset$ —we might use the Venn diagram in Figure 2(b). The sets A and B in Figure 2(b) are said to be disjoint.

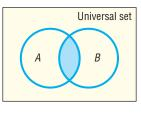


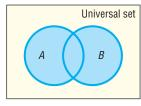
(a) $A \subseteq B$ subset



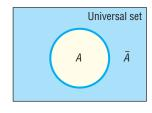
(b) $A \cap B = \emptyset$ disjoint sets

Figures 3(a), 3(b), and 3(c) use Venn diagrams to illustrate the definitions of intersection, union, and complement, respectively.





(b) $A \cup B$ union



(c) \bar{A} complement

Figure 2

Figure 3

⁽a) $A \cap B$ intersection

^{*}Some books use the notation A' for the complement of A.

2 Classify Numbers

It is helpful to classify the various kinds of numbers that we deal with as sets. The **counting numbers**, or **natural numbers**, are the numbers in the set $\{1, 2, 3, 4, \ldots\}$. (The three dots, called an **ellipsis**, indicate that the pattern continues indefinitely.) As their name implies, these numbers are often used to count things. For example, there are 26 letters in our alphabet; there are 100 cents in a dollar. The **whole numbers** are the numbers in the set $\{0, 1, 2, 3, \ldots\}$ —that is, the counting numbers together with 0. The set of counting numbers is a subset of the set of whole numbers.

DEFINITION

The **integers** are the set of numbers $\{..., -3, -2, -1, 0, 1, 2, 3, ...\}$.

These numbers are useful in many situations. For example, if your checking account has \$10 in it and you write a check for \$15, you can represent the current balance as -\$5.

Each time we expand a number system, such as from the whole numbers to the integers, we do so in order to be able to handle new, and usually more complicated, problems. The integers enable us to solve problems requiring both positive and negative counting numbers, such as profit/loss, height above/below sea level, temperature above/below $0^{\circ}F$, and so on.

But integers alone are not sufficient for *all* problems. For example, they do not answer the question "What part of a dollar is 38 cents?" To answer such a question, we enlarge our number system to include *rational numbers*. For example, $\frac{38}{100}$ answers the question "What part of a dollar is 38 cents?"

DEFINITION

A **rational number** is a number that can be expressed as a quotient $\frac{a}{b}$ of two integers. The integer a is called the **numerator**, and the integer b, which cannot be 0, is called the **denominator**. The rational numbers are the numbers in the set $\left\{x \middle| x = \frac{a}{b}$, where a, b are integers and $b \neq 0\right\}$.

Examples of rational numbers are $\frac{3}{4}$, $\frac{5}{2}$, $\frac{0}{4}$, $-\frac{2}{3}$, and $\frac{100}{3}$. Since $\frac{a}{1} = a$ for any integer a, it follows that the set of integers is a subset of the set of rational numbers. Rational numbers may be represented as **decimals**. For example, the rational numbers $\frac{3}{4}$, $\frac{5}{2}$, $-\frac{2}{3}$, and $\frac{7}{66}$ may be represented as decimals by merely carrying out the indicated division:

$$\frac{3}{4} = 0.75$$
 $\frac{5}{2} = 2.5$ $-\frac{2}{3} = -0.666... = -0.\overline{6}$ $\frac{7}{66} = 0.1060606... = 0.1\overline{06}$

Notice that the decimal representations of $\frac{3}{4}$ and $\frac{5}{2}$ terminate, or end. The decimal representations of $-\frac{2}{3}$ and $\frac{7}{66}$ do not terminate, but they do exhibit a pattern of repetition. For $-\frac{2}{3}$, the 6 repeats indefinitely, as indicated by the bar over the 6; for $\frac{7}{66}$, the block 06 repeats indefinitely, as indicated by the bar over the 06. It can be shown that every rational number may be represented by a decimal that either terminates or is nonterminating with a repeating block of digits, and vice versa.

On the other hand, some decimals do not fit into either of these categories. Such decimals represent **irrational numbers**. Every irrational number may be represented by a decimal that neither repeats nor terminates. In other words, irrational numbers cannot be written in the form $\frac{a}{b}$, where a, b are integers and $b \neq 0$.

5

Irrational numbers occur naturally. For example, consider the isosceles right triangle whose legs are each of length 1. See Figure 4. The length of the hypotenuse is $\sqrt{2}$, an irrational number.

Also, the number that equals the ratio of the circumference C to the diameter d of any circle, denoted by the symbol π (the Greek letter pi), is an irrational number. See Figure 5.



Figure 4



igure 5 $\pi = \frac{C}{d}$

DEFINITION

The set of **real numbers** is the union of the set of rational numbers with the set of irrational numbers.

Figure 6 shows the relationship of various types of numbers.*

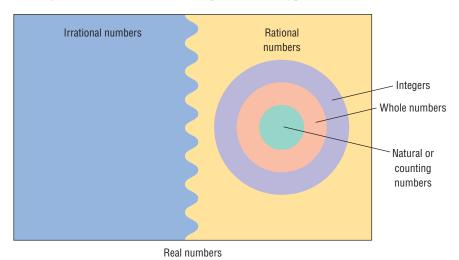


Figure 6

EXAMPLE 4

Classifying the Numbers in a Set

List the numbers in the set

 $\left\{-3, \frac{4}{3}, 0.12, \sqrt{2}, \pi, 10, 2.151515... \text{ (where the block 15 repeats)}\right\}$

that are

- (a) Natural numbers
- (b) Integers
- (c) Rational numbers

- (d) Irrational numbers
- (e) Real numbers

Solution

- (a) 10 is the only natural number.
- (b) -3 and 10 are integers.
- (c) $-3, 10, \frac{4}{3}, 0.12, \text{ and } 2.151515...$ are rational numbers.
- (d) $\sqrt{2}$ and π are irrational numbers.
- (e) All the numbers listed are real numbers.



Approximations

Every decimal may be represented by a real number (either rational or irrational), and every real number may be represented by a decimal.

In practice, the decimal representation of an irrational number is given as an approximation. For example, using the symbol \approx (read as "approximately equal to"), we can write

$$\sqrt{2} \approx 1.4142 \quad \pi \approx 3.1416$$

In approximating decimals, we either *round off* or *truncate* to a given number of decimal places.* The number of places establishes the location of the *final digit* in the decimal approximation.

Truncation: Drop all of the digits that follow the specified final digit in the decimal.

Rounding: Identify the specified final digit in the decimal. If the next digit is 5 or more, add 1 to the final digit; if the next digit is 4 or less, leave the final digit as it is. Then truncate following the final digit.

EXAMPLE 5

Approximating a Decimal to Two Places

Approximate 20.98752 to two decimal places by

- (a) Truncating
- (b) Rounding

Solution

For 20.98752, the final digit is 8, since it is two decimal places from the decimal point.

- (a) To truncate, we remove all digits following the final digit 8. The truncation of 20.98752 to two decimal places is 20.98.
- (b) The digit following the final digit 8 is the digit 7. Since 7 is 5 or more, we add 1 to the final digit 8 and truncate. The rounded form of 20.98752 to two decimal places is 20.99.

EXAMPLE 6

Approximating a Decimal to Two and Four Places

		Rounded to Two Decimal	Rounded to Four Decimal	Truncated to Two Decimal	Truncated to Four Decimal
Number		Places	Places	Places	Places
(a)	3.14159	3.14	3.1416	3.14	3.1415
(b)	0.056128	0.06	0.0561	0.05	0.0561
(c) 8	393.46125	893.46	893.4613	893.46	893.4612



Now Work Problem 29

Calculators

Calculators are incapable of displaying decimals that contain a large number of digits. For example, some calculators are capable of displaying only eight digits. When a number requires more than eight digits, the calculator either truncates or rounds.

^{*} Sometimes we say "correct to a given number of decimal places" instead of "truncate."

There are different kinds of calculators. An **arithmetic** calculator can only add, subtract, multiply, and divide numbers; therefore, this type is not adequate for this course. **Scientific** calculators have all the capabilities of arithmetic calculators and also contain **function keys** labeled ln, log, sin, cos, tan, x^y , inv, and so on. As you proceed through this text, you will discover how to use many of the function keys. **Graphing** calculators have all the capabilities of scientific calculators and contain a screen on which graphs can be displayed.

For those who have access to a graphing calculator, we have included comments, examples, and exercises marked with a , indicating that a graphing calculator is required. We have also included an appendix that explains some of the capabilities of a graphing calculator. The comments, examples, and exercises may be omitted without loss of continuity, if so desired.

Operations

In algebra, we use letters such as x, y, a, b, and c to represent numbers. The symbols used in algebra for the operations of addition, subtraction, multiplication, and division are $+, -, \cdot$, and /. The words used to describe the results of these operations are **sum**, **difference**, **product**, and **quotient**. Table 1 summarizes these ideas.

Table 1

Operation	Symbol	Words
Addition	a + b	Sum: a plus b
Subtraction	a - b	Difference: a minus b
Multiplication	$a \cdot b$, $(a) \cdot b$, $a \cdot (b)$, $(a) \cdot (b)$, ab , $(a)b$, $a(b)$, $(a)(b)$	Product: a times b
Division	a/b or $\frac{a}{b}$	Quotient: <i>a</i> divided by <i>b</i>

In algebra, we generally avoid using the multiplication sign \times and the division sign \div so familiar in arithmetic. Notice also that when two expressions are placed next to each other without an operation symbol, as in ab, or in parentheses, as in (a)(b), it is understood that the expressions, called **factors**, are to be multiplied.

We also prefer not to use mixed numbers in algebra. When mixed numbers are used, addition is understood; for example, $2\frac{3}{4}$ means $2+\frac{3}{4}$. In algebra, use of a mixed number may be confusing because the absence of an operation symbol between two terms is generally taken to mean multiplication. The expression $2\frac{3}{4}$ is therefore written instead as 2.75 or as $\frac{11}{4}$.

The symbol =, called an **equal sign** and read as "equals" or "is," is used to express the idea that the number or expression on the left of the equal sign is equivalent to the number or expression on the right.

EXAMPLE 7 Writing Statements Using Symbols

- (a) The sum of 2 and 7 equals 9. In symbols, this statement is written as 2 + 7 = 9.
- (b) The product of 3 and 5 is 15. In symbols, this statement is written as $3 \cdot 5 = 15$.

3 Evaluate Numerical Expressions

Consider the expression $2 + 3 \cdot 6$. It is not clear whether we should add 2 and 3 to get 5, and then multiply by 6 to get 30; or first multiply 3 and 6 to get 18, and then add 2 to get 20. To avoid this ambiguity, we have the following agreement.

In Words Multiply first, then add.

We agree that whenever the two operations of addition and multiplication separate three numbers, the multiplication operation will always be performed first, followed by the addition operation.

For $2 + 3 \cdot 6$, then, we have

$$2 + 3 \cdot 6 = 2 + 18 = 20$$

EXAMPLE 8 Finding the Value of an Expression

Evaluate each expression.

(a)
$$3 + 4.5$$

(b)
$$8 \cdot 2 + 1$$

(c)
$$2 + 2 \cdot 2$$

Solution

(a)
$$3 + 4 \cdot 5$$
 (b) $8 \cdot 2 + 1$ (c) $2 + 2 \cdot 2$
(a) $3 + 4 \cdot 5 = 3 + 20 = 23$ (b) $8 \cdot 2 + 1 = 16 + 1 = 17$

Multiply first

Multiply first

(b)
$$8 \cdot 2 + 1 = 16 + 1 = 17$$

(c)
$$2 + 2 \cdot 2 = 2 + 4 = 6$$

Now Work PROBLEM 53

When we want to indicate adding 3 and 4 and then multiplying the result by 5, we use parentheses and write $(3 + 4) \cdot 5$. Whenever parentheses appear in an expression, it means "perform the operations within the parentheses first!"

EXAMPLE 9 Finding the Value of an Expression

(a)
$$(5+3) \cdot 4 = 8 \cdot 4 = 32$$

(b)
$$(4+5) \cdot (8-2) = 9 \cdot 6 = 54$$

When we divide two expressions, as in

$$\frac{2+3}{4+8}$$

it is understood that the division bar acts like parentheses; that is,

$$\frac{2+3}{4+8} = \frac{(2+3)}{(4+8)}$$

Rules for the Order of Operations

- 1. Begin with the innermost parentheses and work outward. Remember that in dividing two expressions, we treat the numerator and denominator as if they were enclosed in parentheses.
- 2. Perform multiplications and divisions, working from left to right.
- 3. Perform additions and subtractions, working from left to right.

9

Evaluate each expression.

(a)
$$8 \cdot 2 + 3$$

(b)
$$5 \cdot (3 + 4) + 2$$

(c)
$$\frac{2+5}{2+4\cdot7}$$

(d)
$$2 + [4 + 2 \cdot (10 + 6)]$$

Solution

(a)
$$8 \cdot 2 + 3 = 16 + 3 = 19$$

Multiply first

(b)
$$5 \cdot (3+4) + 2 = 5 \cdot 7 + 2 = 35 + 2 = 37$$

Parentheses first Multiply before adding

(c)
$$\frac{2+5}{2+4\cdot7} = \frac{2+5}{2+28} = \frac{7}{30}$$

(d)
$$2 + [4 + 2 \cdot (10 + 6)] = 2 + [4 + 2 \cdot (16)]$$

= $2 + [4 + 32] = 2 + [36] = 38$



Be careful if you use a calculator. For Example 10(c), you need to use parentheses. See Figure 7.* If you don't, the calculator will compute the expression

$$2 + \frac{5}{2} + 4 \cdot 7 = 2 + 2.5 + 28 = 32.5$$

giving a wrong answer.

Now Work Problems 59 AND 67

Figure 7

Work with Properties of Real Numbers

The equal sign is used to mean that one expression is equivalent to another. Four important properties of equality are listed next. In this list, a, b, and c represent real numbers.

- **1.** The **reflexive property** states that a number equals itself; that is, a = a.
- **2.** The symmetric property states that if a = b, then b = a.
- **3.** The transitive property states that if a = b and b = c, then a = c.
- **4.** The **principle of substitution** states that if a = b, then we may substitute b for a in any expression containing a.

Now, let's consider some other properties of real numbers.

EXAMPLE 11

Commutative Properties

(a)
$$3 + 5 = 8$$

$$5 + 3 = 8$$

$$3 + 5 = 5 + 3$$

(b)
$$2 \cdot 3 = 6$$

$$3 \cdot 2 = 6$$

$$2 \cdot 3 = 3 \cdot 2$$

This example illustrates the **commutative property** of real numbers, which states that the order in which addition or multiplication takes place does not affect the final result.

^{*} Notice that we converted the decimal to its fraction form. Another option, when using a TI-84 Plus C, is to use the fraction template under the MATH button to enter the expression as it appears in Example 10(c). Consult your manual to see how to enter such expressions on your calculator.